











20 Jun 2019



Automobile from dealer in very good condition is valued at

Rs. 25,021 - Rs. 26,569

### Honda Activa 2012 110CC



**A** 23,292 **2** 2012

### **Vehicle Price in All Conditions**



FAIR

Rs.24,518 - Rs.26,035



GOOD

Rs.24,770 - Rs.26,302



EXCELLENT

Rs.25,399 - Rs.26,970

## **Vehicle Details**

Make Honda

Model Activa

Year 2012

Trim 110 CC

KM Driven 23,292 kms

City Pune

Owner One

Accident None

Color None

## **Advanced Evaluation Conditions**

### VERY-GOOD

Body And Frame, Brakes,

Electrical, Engine, Suspension, Transmission, Wheel And

Tyres

### Disclaimer

















20 Jun 2019





Total Cost of Ownership

What Others
Paid

Rs. 2,600

Rs. 46,935

NA

Next 3 Year Depreciation of Vehicle			
Estimated Buying Price From Dealer		Estimated Selling Price To Dealer	
2020	Rs.22,102	2020	Rs.19,892
2021	Rs.18,654	2021	Rs.16,789
2022	Rs.17,084	2022	Rs.15,376

### Disclaimer















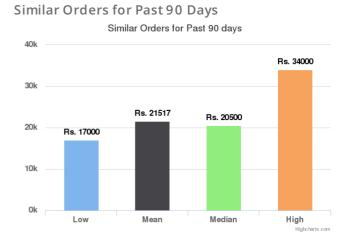


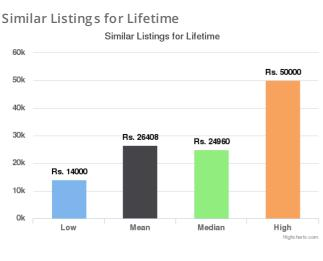
20 Jun 2019

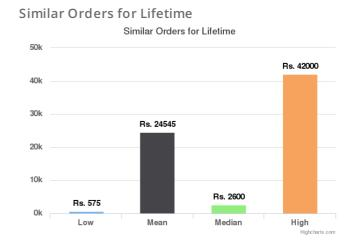












### Disclaimer















20 Jun 2019

## **Component Health Check**

A vehicle undergoes enormous wear and tear with time. It is often imperative to inspect and replace parts of the vehicle on a timely basis to keep it in prime condition. These aspects often go unnoticed and become real pain points with time. Use the Component Health Check for maintaining your vehicle components without any hassles. It would provide the list of parts to be inspected every subsequent year based on their age to help you find out the parts needing replacement.



## Disclaimer



















20 Jun 2019

# **Glossary**

**New Vehicle Price Now:** This provides the current On-Road Price of a new vehicle of the same Make-Model-Trim **New Vehicle Price Then:** This provides the On-Road Price of the vehicle at the time it was purchased in brand new condition.

**Total Cost of Ownership:** This provides the total cost of owning this vehicle which includes the cost of running this vehicle and its maintenance cost over the next 5 years

**What Others Paid:** This provides an estimated value of the price paid by others for a similar used vehicle. However, the final valuation provided might vary based on the city, condition of the car and many other factors.

**Next 3 Year Depreciation of the Vehicle:** This provides an estimated price that your used vehicle would fetch or an estimated price that you would have to pay for a similar vehicle over the next 3 years.

**Similar Listings for Past 60 days/Past 90 days/Lifetime:** This provides some data points regarding similar vehicles that have been listed on Droom in the respective duration. Low and High provide the Lowest and the Highest Values Quoted for similar vehicles whereas Mean and Median indicate the average and median values.

**Similar Orders for Past 60 days/Past 90 days/Lifetime:** This provides some data points regarding similar vehicles that have been sold on Droom in the respective duration. Low and High provide the Lowest and the Highest Values at which similar vehicles have been sold whereas Mean and Median indicate the average and median values.

**Component Health Check:** This provides a list of parts that are advised to be inspected every subsequent year based on their age. This would help you find out the parts needing maintenance/replacement.

#### Disclaimer



