

independent

S DATA DRIVEN



Order ID : 172009

28 Jun 2019



Automobile from dealer in excellent condition is valued at Rs. 32,66,031 - Rs. 34,68,054

Toyota Fo	ortuner 2019 2.8 4X2 MT	Vehicle Price in All Conditions	
c		FAIR Rs.30,32,743 - Rs.32,20,336	
		GOOD Rs.31,10,506 - Rs.33,02,908	
	<b>A</b> 30,000 <b>D</b> 2019	VERY GOOD Rs.31,88,268 - Rs.33,85,481	
Vehicle D	etails	Advanced Evaluation Conditions	
Make	Toyota	EXCELLENT	
Model	Fortuner	Transmission, Suspension, Steering, Frame, Engine, Electrical, Car Interior, Car Exterior, Brakes, AC	
Year	2019		
Trim	2.8 4X2 MT		

#### Disclaimer

**KM** Driven

City

Owner

Accident

Color

30,000 kms

Hyderabad

One

None

None





ORANGE BOOK VALUE Resale ka MRP	India's First & Only Algorithmic Pricing Eng			Cortificato	
				Order ID : 172009 28 Jun 2019	
Rs. 32,42		New Vehicle Price Then Rs. 35,63,008	Total Cost of Ownership NA	What Others Paid Rs. 35,71,200	
Next 3 Year Depreciation of Vehicle   Estimated Buying Price From Dealer   Estimated Selling Price To Dealer					
2020		Rs.30,88,017	2020	Rs.27,79,247	
2021		Rs.27,63,980	2021	Rs.24,87,610	
2022		Rs.24,05,870	2022	Rs.21,65,307	

## Disclaimer







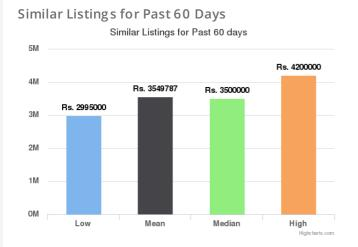
independent

DATA DRIVEN



### Order ID : 172009

28 Jun 2019



#### Similar Listings for Past 90 Days

Similar Listings for Past 90 days

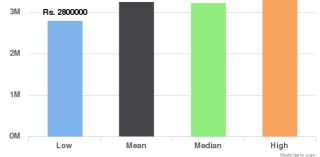


# Similar Listings for Lifetime

Similar Listings for Lifetime



# Similar Orders for Past 60 Days Similar Orders for Past 60 days 4M Rs. 3261336 Rs. 3234500 3M Rs. 2800000



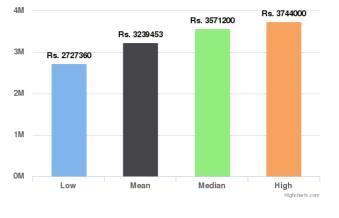
## Similar Orders for Past 90 Days

Similar Orders for Past 90 days



# Similar Orders for Lifetime

Similar Orders for Lifetime



## Disclaimer

The Orange Book Value or any pricing or valuation mentioned in the report is an indicative pricing, generated based on proprietary patented methodology of Droom and/ or its affiliates/partners/subsidiaries. The actual price of the vehicle/ mobile device may vary based on actual condition of the vehicle/ mobile device and several other parameters. Droom cannot be held responsible for any losses incurred or liabilities arising by the party relying on this report.



- a service by drom .in



India's First & Only Algorithmic Pricing Engine for Used Automobiles

independent 🖓 Unbiased

S DATA DRIVEN



28 Jun 2019

## **Component Health Check**

A vehicle undergoes enormous wear and tear with time. It is often imperative to inspect and replace parts of the vehicle on a timely basis to keep it in prime condition. These aspects often go unnoticed and become real pain points with time. Use the Component Health Check for maintaining your vehicle components without any hassles. It would provide the list of parts to be inspected every subsequent year based on their age to help you find out the parts needing replacement.



#### Disclaimer





DATA DRIVEN



Order ID : 172009

28 Jun 2019

#### Glossary

New Vehicle Price Now: This provides the current On-Road Price of a new vehicle of the same Make-Model-Trim

**New Vehicle Price Then:** This provides the On-Road Price of the vehicle at the time it was purchased in brand new condition.

**Total Cost of Ownership:** This provides the total cost of owning this vehicle which includes the cost of running this vehicle and its maintenance cost over the next 5 years

**What Others Paid:** This provides an estimated value of the price paid by others for a similar used vehicle. However, the final valuation provided might vary based on the city, condition of the car and many other factors.

**Next 3 Year Depreciation of the Vehicle:** This provides an estimated price that your used vehicle would fetch or an estimated price that you would have to pay for a similar vehicle over the next 3 years.

**Similar Listings for Past 60 days/Past 90 days/Lifetime:** This provides some data points regarding similar vehicles that have been listed on Droom in the respective duration. Low and High provide the Lowest and the Highest Values Quoted for similar vehicles whereas Mean and Median indicate the average and median values.

**Similar Orders for Past 60 days/Past 90 days/Lifetime:** This provides some data points regarding similar vehicles that have been sold on Droom in the respective duration. Low and High provide the Lowest and the Highest Values at which similar vehicles have been sold whereas Mean and Median indicate the average and median values.

**Component Health Check:** This provides a list of parts that are advised to be inspected every subsequent year based on their age. This would help you find out the parts needing maintenance/replacement.

#### Disclaimer

