

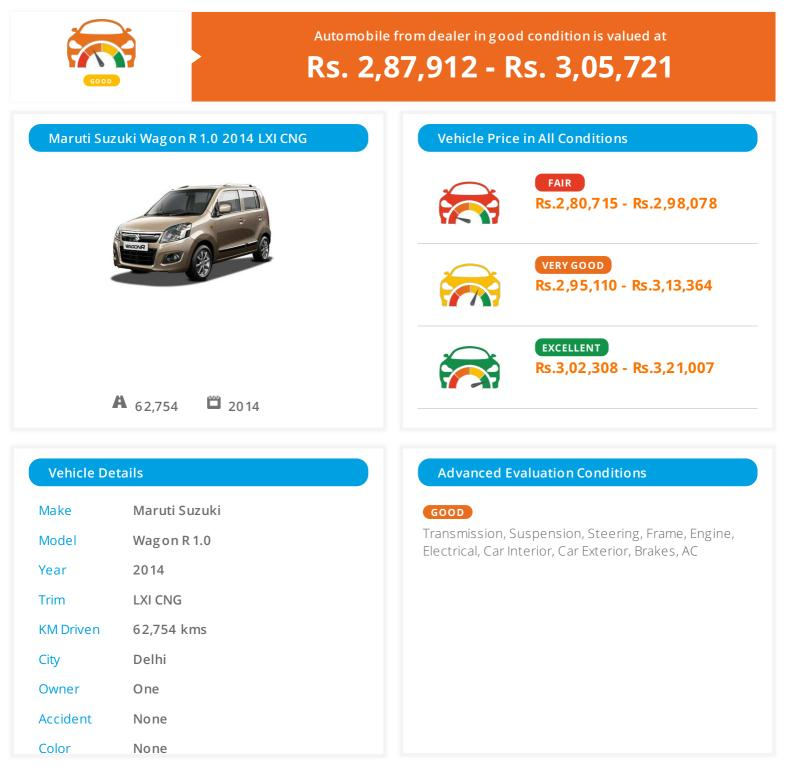
INDEPENDENT

DATA DRIVEN



Order ID : 175118

08 Jul 2019



Disclaimer





OBV	India's First & Only Algorithmic Pricing Er		ngine for Used Automobiles	TRUSTED BY
Resale ka MRP	ind ep e	ENDENT 斗 UNBIASED	DATA DRIVEN	Cartificates
				Order ID : 175118 08 Jul 2019
New Vehicle Price Now		New Vehicle Price Then	Total Cost of Ownership	What Others Paid
Rs. 5,05,399		Rs. 4,90,079	Rs. 4,38,494	Rs. 3,19,600
Next 3 Yea	r Depreciatio	n of Vehicle		
Estimated Buying Price From Dealer			Estimated Selling Price To Dealer	
2020		Rs.2,63,987	2020	Rs.2,37,600
2021		Rs.2,16,680	2021	Rs.1,95,022
2022		Rs.1,96,770	2022	Rs.1,77,102

Disclaimer







INDEPENDENT

DATA DRIVEN

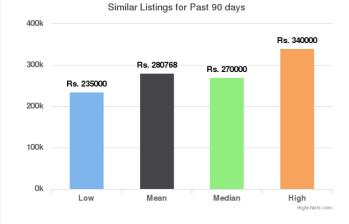


Order ID : 175118

08 Jul 2019

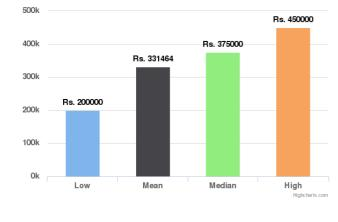


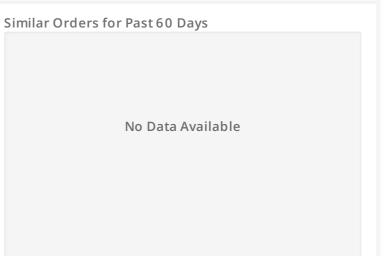
Similar Listings for Past 90 Days



Similar Listings for Lifetime

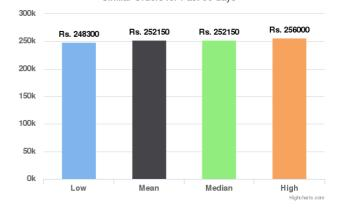
Similar Listings for Lifetime





Similar Orders for Past 90 Days

Similar Orders for Past 90 days



Similar Orders for Lifetime

Similar Orders for Lifetime



Disclaimer







India's First & Only Algorithmic Pricing Engine for Used Automobiles

independent 🖓 Unbiased

S DATA DRIVEN



Order ID : 175118

08 Jul 2019

Component Health Check

A vehicle undergoes enormous wear and tear with time. It is often imperative to inspect and replace parts of the vehicle on a timely basis to keep it in prime condition. These aspects often go unnoticed and become real pain points with time. Use the Component Health Check for maintaining your vehicle components without any hassles. It would provide the list of parts to be inspected every subsequent year based on their age to help you find out the parts needing replacement.



Disclaimer





DATA DRIVEN



Order ID : 175118

08 Jul 2019

Glossary

New Vehicle Price Now: This provides the current On-Road Price of a new vehicle of the same Make-Model-Trim

New Vehicle Price Then: This provides the On-Road Price of the vehicle at the time it was purchased in brand new condition.

Total Cost of Ownership: This provides the total cost of owning this vehicle which includes the cost of running this vehicle and its maintenance cost over the next 5 years

What Others Paid: This provides an estimated value of the price paid by others for a similar used vehicle. However, the final valuation provided might vary based on the city, condition of the car and many other factors.

Next 3 Year Depreciation of the Vehicle: This provides an estimated price that your used vehicle would fetch or an estimated price that you would have to pay for a similar vehicle over the next 3 years.

Similar Listings for Past 60 days/Past 90 days/Lifetime: This provides some data points regarding similar vehicles that have been listed on Droom in the respective duration. Low and High provide the Lowest and the Highest Values Quoted for similar vehicles whereas Mean and Median indicate the average and median values.

Similar Orders for Past 60 days/Past 90 days/Lifetime: This provides some data points regarding similar vehicles that have been sold on Droom in the respective duration. Low and High provide the Lowest and the Highest Values at which similar vehicles have been sold whereas Mean and Median indicate the average and median values.

Component Health Check: This provides a list of parts that are advised to be inspected every subsequent year based on their age. This would help you find out the parts needing maintenance/replacement.

Disclaimer

