

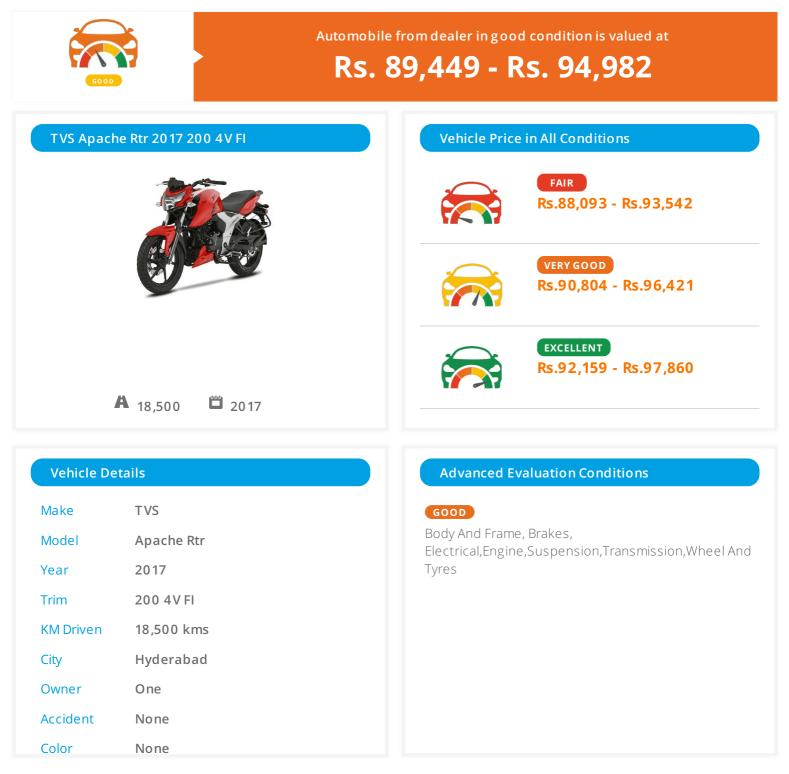
INDEPENDENT

💣 data driven



Order ID : 175521

09 Jul 2019



### Disclaimer





ORANGE BOOK VALUE	India's First & Only Algorithmic Pricing E			Pricing 20 Crore	
Resale ka MRP	INDEPENDE	ENT 🛺 UNBIASED	S DATA DRIVEN	Pricing 20 Crore	
				<b>Order ID : 175521</b> 09 Jul 2019	
New Vehicle Price Now		New Vehicle Price Then	Total Cost of Ownership	What Others Paid	
Rs. 98,579		Rs. 1,16,748	NA	Rs.75,900	
_					
Next 3 Year Depreciation of Vehicle					
Estimated Buying Price From Dealer			Estimated Selling Price	Estimated Selling Price To Dealer	
2020			2020		
	F	s.72,409		Rs.65,167	
2021		8.62,672	2021	Rs.56,404	
	ľ	3.02,072		13.50,404	
2022	R	s.54,972	2022	Rs.49,474	

### Disclaimer







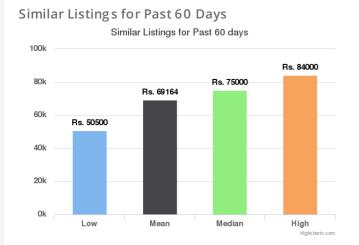
NDEPENDENT

DATA DRIVEN



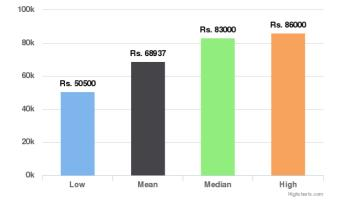
### Order ID : 175521

09 Jul 2019



### Similar Listings for Past 90 Days

Similar Listings for Past 90 days



### Similar Listings for Lifetime Similar Listings for Lifetime

1 000k 800k 600k 400k 200k Rs. 50500 Rs. 77397 Rs. 100000 0k Low Mean Median High High Similar Orders for Past 60 Days Similar Orders for Past 60 days



### Similar Orders for Past 90 Days

Similar Orders for Past 90 days



## Similar Orders for Lifetime

Similar Orders for Lifetime



## Disclaimer







India's First & Only Algorithmic Pricing Engine for Used Automobiles

independent 🛛 🏧 Unbiased

🔗 DATA DRIVEN



Order ID : 175521

09 Jul 2019

# **Component Health Check**

A vehicle undergoes enormous wear and tear with time. It is often imperative to inspect and replace parts of the vehicle on a timely basis to keep it in prime condition. These aspects often go unnoticed and become real pain points with time. Use the Component Health Check for maintaining your vehicle components without any hassles. It would provide the list of parts to be inspected every subsequent year based on their age to help you find out the parts needing replacement.



### Disclaimer





DATA DRIVEN



Order ID : 175521

09 Jul 2019

## Glossary

New Vehicle Price Now: This provides the current On-Road Price of a new vehicle of the same Make-Model-Trim

**New Vehicle Price Then:** This provides the On-Road Price of the vehicle at the time it was purchased in brand new condition.

**Total Cost of Ownership:** This provides the total cost of owning this vehicle which includes the cost of running this vehicle and its maintenance cost over the next 5 years

**What Others Paid:** This provides an estimated value of the price paid by others for a similar used vehicle. However, the final valuation provided might vary based on the city, condition of the car and many other factors.

**Next 3 Year Depreciation of the Vehicle:** This provides an estimated price that your used vehicle would fetch or an estimated price that you would have to pay for a similar vehicle over the next 3 years.

**Similar Listings for Past 60 days/Past 90 days/Lifetime:** This provides some data points regarding similar vehicles that have been listed on Droom in the respective duration. Low and High provide the Lowest and the Highest Values Quoted for similar vehicles whereas Mean and Median indicate the average and median values.

**Similar Orders for Past 60 days/Past 90 days/Lifetime:** This provides some data points regarding similar vehicles that have been sold on Droom in the respective duration. Low and High provide the Lowest and the Highest Values at which similar vehicles have been sold whereas Mean and Median indicate the average and median values.

**Component Health Check:** This provides a list of parts that are advised to be inspected every subsequent year based on their age. This would help you find out the parts needing maintenance/replacement.

### Disclaimer

