

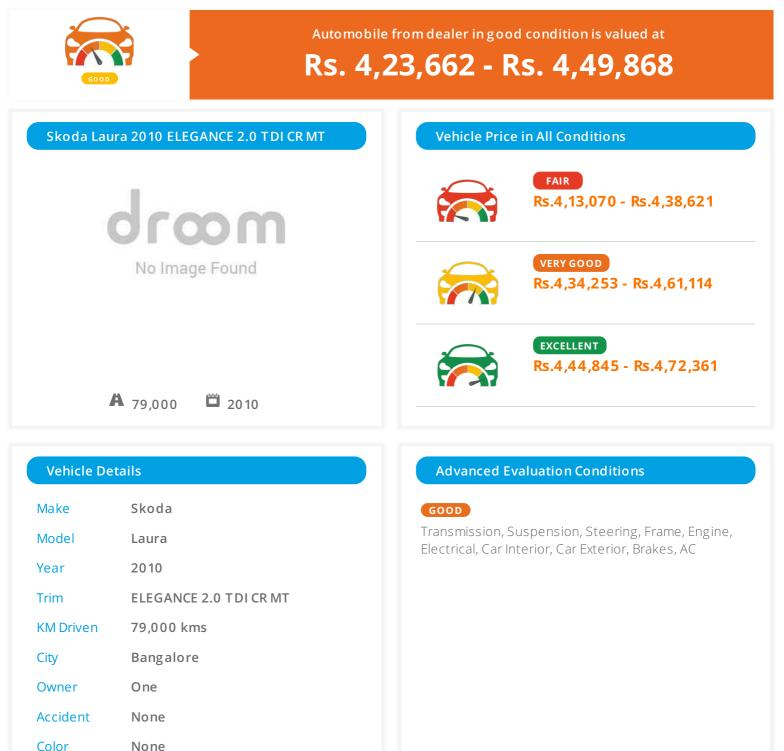
independent

🗳 DATA DRIVEN



Order ID : 178492

18 Jul 2019



Disclaimer





OBV India's Firs		st & Only Algorithmic Pricing Engine for Used Automobiles		TRUSTED BY
Resale ka MRP	INDEPE	NDENT 🏧 UNBIASED 📢	DATA DRIVEN	Carthineater
				Order ID : 178492 18 Jul 2019
New Price	Vehicle Now	New Vehicle Price Then	Total Cost of Ownership	What Others Paid
Rs. 21,33,524		Rs. 17,86,793	Rs. 4,60,388	Rs. 5,00,000
Next 3 Year	⁻ Depreciatio	n of Vehicle		
Estimated Buying Price From Dealer			Estimated Selling Price To Dealer	
2020	_	Rs.3,55,149	2020	Rs.3,19,618
2021		Rs.3,37,151	2021	Rs.3,03,420
2022		Rs.3,19,072	2022	Rs.2,87,150

Disclaimer







independent

🔗 DATA DRIVEN

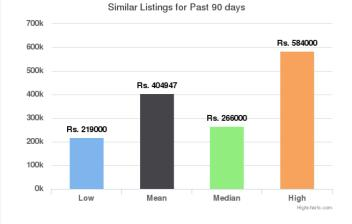


Order ID : 178492

18 Jul 2019

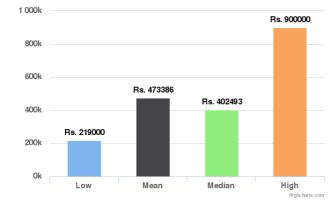


Similar Listings for Past 90 Days

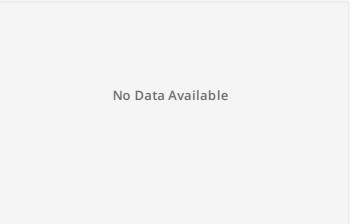


Similar Listings for Lifetime

Similar Listings for Lifetime



Similar Orders for Past 60 Days



Similar Orders for Past 90 Days

Similar Orders for Past 90 days 400k 300k Rs. 291500 Rs. 291500 Rs. 291500 Rs. 291500 0k Low Mean Median High High

Similar Orders for Lifetime

Similar Orders for Lifetime



Disclaimer







India's First & Only Algorithmic Pricing Engine for Used Automobiles

independent 🖓 Unbiased

S DATA DRIVEN



18 Jul 2019

Component Health Check

A vehicle undergoes enormous wear and tear with time. It is often imperative to inspect and replace parts of the vehicle on a timely basis to keep it in prime condition. These aspects often go unnoticed and become real pain points with time. Use the Component Health Check for maintaining your vehicle components without any hassles. It would provide the list of parts to be inspected every subsequent year based on their age to help you find out the parts needing replacement.



Disclaimer





DATA DRIVEN



Order ID : 178492

18 Jul 2019

Glossary

New Vehicle Price Now: This provides the current On-Road Price of a new vehicle of the same Make-Model-Trim

New Vehicle Price Then: This provides the On-Road Price of the vehicle at the time it was purchased in brand new condition.

Total Cost of Ownership: This provides the total cost of owning this vehicle which includes the cost of running this vehicle and its maintenance cost over the next 5 years

What Others Paid: This provides an estimated value of the price paid by others for a similar used vehicle. However, the final valuation provided might vary based on the city, condition of the car and many other factors.

Next 3 Year Depreciation of the Vehicle: This provides an estimated price that your used vehicle would fetch or an estimated price that you would have to pay for a similar vehicle over the next 3 years.

Similar Listings for Past 60 days/Past 90 days/Lifetime: This provides some data points regarding similar vehicles that have been listed on Droom in the respective duration. Low and High provide the Lowest and the Highest Values Quoted for similar vehicles whereas Mean and Median indicate the average and median values.

Similar Orders for Past 60 days/Past 90 days/Lifetime: This provides some data points regarding similar vehicles that have been sold on Droom in the respective duration. Low and High provide the Lowest and the Highest Values at which similar vehicles have been sold whereas Mean and Median indicate the average and median values.

Component Health Check: This provides a list of parts that are advised to be inspected every subsequent year based on their age. This would help you find out the parts needing maintenance/replacement.

Disclaimer

