











22 Jul 2019



Automobile from dealer in good condition is valued at

Rs. 4,99,594 - Rs. 5,30,497

# Honda Jazz 2016 V I-VTEC



**A** 16.000

2016

### **Vehicle Price in All Conditions**



FAIR

Rs.4,87,104 - Rs.5,17,234



VERY GOOD

Rs.5,12,084 - Rs.5,43,759



EXCELLENT

Rs.5,24,574 - Rs.5,57,022

# **Vehicle Details**

Make Honda

Model Jazz

Year 2016

Trim V I-VTEC

KM Driven 16,000 kms

City Pune

Owner One

Accident None

Color None

# **Advanced Evaluation Conditions**

### GOOD

Transmission, Suspension, Steering, Frame, Engine, Electrical, Car Interior, Car Exterior, Brakes, AC

### Disclaimer

















22 Jul 2019



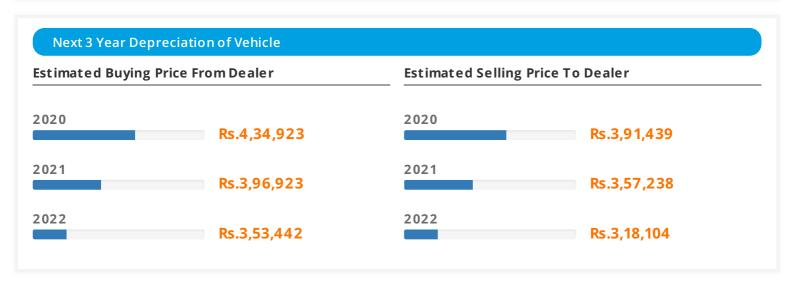


Rs. 7,72,830





Rs. 7,70,000



### Disclaimer













0k



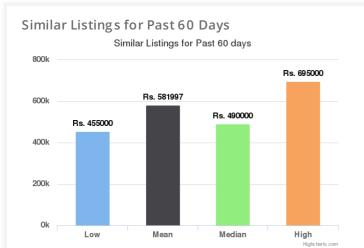
Median

High



Order ID: 179801

22 Jul 2019



# Similar Orders for Past 60 days 700k 600k Rs. 575000 Rs. 592119 Rs. 600000 Rs. 601359 400k 200k 100k

Mean

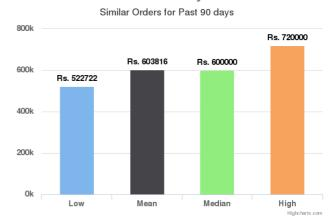
# Similar Listings for Past 90 Days



Similar Orders for Past 90 Days

Low

Similar Orders for Past 60 Days



### Similar Listings for Lifetime



### Similar Orders for Lifetime



# Disclaimer













22 Jul 2019

# **Component Health Check**

A vehicle undergoes enormous wear and tear with time. It is often imperative to inspect and replace parts of the vehicle on a timely basis to keep it in prime condition. These aspects often go unnoticed and become real pain points with time. Use the Component Health Check for maintaining your vehicle components without any hassles. It would provide the list of parts to be inspected every subsequent year based on their age to help you find out the parts needing replacement.



# Disclaimer



















22 Jul 2019

# **Glossary**

**New Vehicle Price Now:** This provides the current On-Road Price of a new vehicle of the same Make-Model-Trim **New Vehicle Price Then:** This provides the On-Road Price of the vehicle at the time it was purchased in brand new condition.

**Total Cost of Ownership:** This provides the total cost of owning this vehicle which includes the cost of running this vehicle and its maintenance cost over the next 5 years

**What Others Paid:** This provides an estimated value of the price paid by others for a similar used vehicle. However, the final valuation provided might vary based on the city, condition of the car and many other factors.

**Next 3 Year Depreciation of the Vehicle:** This provides an estimated price that your used vehicle would fetch or an estimated price that you would have to pay for a similar vehicle over the next 3 years.

**Similar Listings for Past 60 days/Past 90 days/Lifetime:** This provides some data points regarding similar vehicles that have been listed on Droom in the respective duration. Low and High provide the Lowest and the Highest Values Quoted for similar vehicles whereas Mean and Median indicate the average and median values.

**Similar Orders for Past 60 days/Past 90 days/Lifetime:** This provides some data points regarding similar vehicles that have been sold on Droom in the respective duration. Low and High provide the Lowest and the Highest Values at which similar vehicles have been sold whereas Mean and Median indicate the average and median values.

**Component Health Check:** This provides a list of parts that are advised to be inspected every subsequent year based on their age. This would help you find out the parts needing maintenance/replacement.

### Disclaimer



