











06 Aug 2019



Automobile from dealer in good condition is valued at

Rs. 1,84,630 - Rs. 1,96,050

# Ford Figo 2011 1.2P TITANIUM MT



**A** 1.30.000

2011

## **Vehicle Price in All Conditions**



FAIR

Rs.1,80,014 - Rs.1,91,149



VERY GOOD

Rs.1,89,245 - Rs.2,00,951



EXCELLENT

Rs.1,93,861 - Rs.2,05,853

## **Vehicle Details**

Make Ford

Model Figo

Year 2011

Trim 1.2P TITANIUM MT

KM Driven 1,30,000 kms

City Coimbatore

Owner One

Accident None

Color None

# **Advanced Evaluation Conditions**

## GOOD

Transmission, Suspension, Steering, Frame, Engine, Electrical, Car Interior, Car Exterior, Brakes, AC

## Disclaimer

















06 Aug 2019





Rs. 5,18,281





Rs. 3,29,875

stimated Buying Price From Dealer		Estimated Selling Price To Dealer	
020	Rs.1,72,866	2020	Rs.1,55,583
1	Rs.1,54,565	2021	Rs.1,39,112
22	Rs.1,45,002	2022	Rs.1,30,505

## Disclaimer













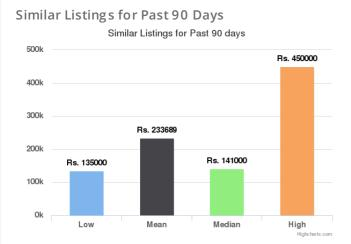


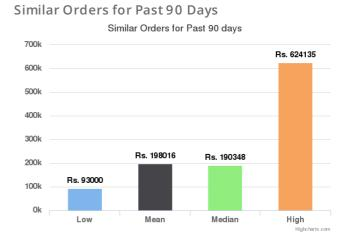


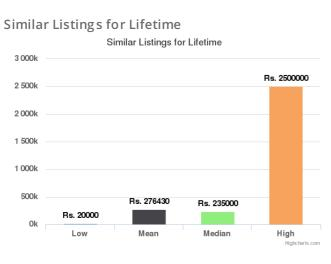
06 Aug 2019

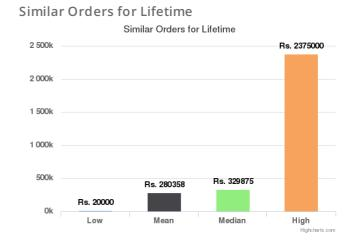


# Similar Orders for Past 60 Days Similar Orders for Past 60 days 400k Rs. 340200 Rs. 174276 Rs. 160000 Ok Low Mean Median High









## Disclaimer

















06 Aug 2019

## **Component Health Check**

A vehicle undergoes enormous wear and tear with time. It is often imperative to inspect and replace parts of the vehicle on a timely basis to keep it in prime condition. These aspects often go unnoticed and become real pain points with time. Use the Component Health Check for maintaining your vehicle components without any hassles. It would provide the list of parts to be inspected every subsequent year based on their age to help you find out the parts needing replacement.



# Disclaimer



















06 Aug 2019

# **Glossary**

**New Vehicle Price Now:** This provides the current On-Road Price of a new vehicle of the same Make-Model-Trim **New Vehicle Price Then:** This provides the On-Road Price of the vehicle at the time it was purchased in brand new condition.

**Total Cost of Ownership:** This provides the total cost of owning this vehicle which includes the cost of running this vehicle and its maintenance cost over the next 5 years

**What Others Paid:** This provides an estimated value of the price paid by others for a similar used vehicle. However, the final valuation provided might vary based on the city, condition of the car and many other factors.

**Next 3 Year Depreciation of the Vehicle:** This provides an estimated price that your used vehicle would fetch or an estimated price that you would have to pay for a similar vehicle over the next 3 years.

**Similar Listings for Past 60 days/Past 90 days/Lifetime:** This provides some data points regarding similar vehicles that have been listed on Droom in the respective duration. Low and High provide the Lowest and the Highest Values Quoted for similar vehicles whereas Mean and Median indicate the average and median values.

**Similar Orders for Past 60 days/Past 90 days/Lifetime:** This provides some data points regarding similar vehicles that have been sold on Droom in the respective duration. Low and High provide the Lowest and the Highest Values at which similar vehicles have been sold whereas Mean and Median indicate the average and median values.

**Component Health Check:** This provides a list of parts that are advised to be inspected every subsequent year based on their age. This would help you find out the parts needing maintenance/replacement.

### Disclaimer



