











20 Aug 2019



Automobile from dealer in good condition is valued at

Rs. 8,49,905 - Rs. 9,02,476

Hyundai Elite I20 2019 ASTA 1.4 CRDI



A 8,200

2019

Vehicle Price in All Conditions



FAIR

Rs.8,28,658 - Rs.8,79,915



VERY GOOD

Rs.8,71,153 - Rs.9,25,039



EXCELLENT

Rs.8,92,401 - Rs.9,47,601

Vehicle Details

Make Hyundai

Model Elite I20

Year 2019

Trim ASTA 1.4 CRDI

KM Driven 8,200 kms

City Ludhiana

Owner One

Accident None

Color None

Advanced Evaluation Conditions

GOOD

Transmission, Suspension, Steering, Frame, Engine, Electrical, Car Interior, Car Exterior, Brakes, AC

Disclaimer

















20 Aug 2019





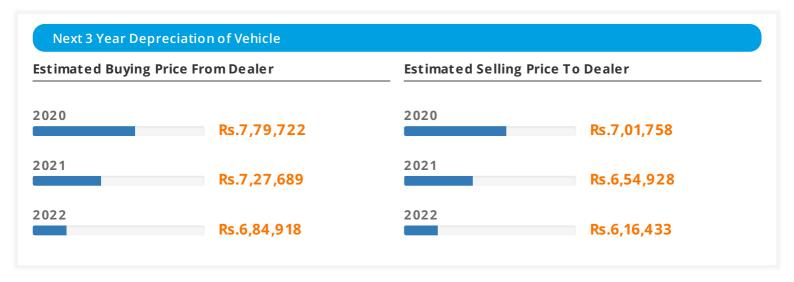
Rs. 9,73,546



Rs. 7,08,082



Rs. 6,25,750



Disclaimer















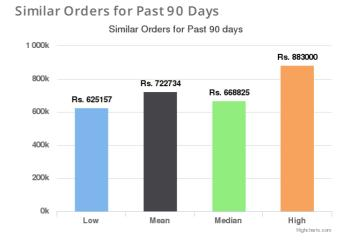


20 Aug 2019

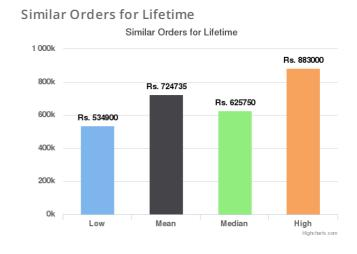


Similar Orders for Past 60 Days Similar Orders for Past 60 days 1 000k Rs. 883000 800k Rs. 709817 Rs. 625157 Rs. 625453 600k 400k 200k 0k Low Mean Median High









Disclaimer

















20 Aug 2019

Component Health Check

A vehicle undergoes enormous wear and tear with time. It is often imperative to inspect and replace parts of the vehicle on a timely basis to keep it in prime condition. These aspects often go unnoticed and become real pain points with time. Use the Component Health Check for maintaining your vehicle components without any hassles. It would provide the list of parts to be inspected every subsequent year based on their age to help you find out the parts needing replacement.



The Orange Book Value or any pricing or valuation mentioned in the report is an indicative pricing, generated based on proprietary patented methodology of Droom and/ or its affiliates/partners/subsidiaries. The actual price of the vehicle/ mobile device may vary based on actual condition of the vehicle/ mobile device and several other parameters. Droom cannot be held responsible for any losses incurred or liabilities arising by the party relying on this report.



Disclaimer

















20 Aug 2019

Glossary

New Vehicle Price Now: This provides the current On-Road Price of a new vehicle of the same Make-Model-Trim **New Vehicle Price Then:** This provides the On-Road Price of the vehicle at the time it was purchased in brand new condition.

Total Cost of Ownership: This provides the total cost of owning this vehicle which includes the cost of running this vehicle and its maintenance cost over the next 5 years

What Others Paid: This provides an estimated value of the price paid by others for a similar used vehicle. However, the final valuation provided might vary based on the city, condition of the car and many other factors.

Next 3 Year Depreciation of the Vehicle: This provides an estimated price that your used vehicle would fetch or an estimated price that you would have to pay for a similar vehicle over the next 3 years.

Similar Listings for Past 60 days/Past 90 days/Lifetime: This provides some data points regarding similar vehicles that have been listed on Droom in the respective duration. Low and High provide the Lowest and the Highest Values Quoted for similar vehicles whereas Mean and Median indicate the average and median values.

Similar Orders for Past 60 days/Past 90 days/Lifetime: This provides some data points regarding similar vehicles that have been sold on Droom in the respective duration. Low and High provide the Lowest and the Highest Values at which similar vehicles have been sold whereas Mean and Median indicate the average and median values.

Component Health Check: This provides a list of parts that are advised to be inspected every subsequent year based on their age. This would help you find out the parts needing maintenance/replacement.

Disclaimer



