

India's First & Only Algorithmic Pricing Engine for Used Automobile







Order ID: 188109 21 Aug 2019

Automobile from dealer in good condition is valued at Rs. 5,13,936 - Rs. 5,45,726



good

Mahindra TUV300 2015 T8 Vehicle Price in All



Conditions

	Fair
	Rs.5,01,088 - Rs.5,32,083
	Very Good
	Rs.5,26,785 - Rs.5,59,369
	Excellent
	Rs.5,39,633 - Rs.5,73,012

78,000 015

Disclaimer

Vehicle Details

Make Mahindra Model TUV300 Year 2015 Trim T8 KM Driven 78,000 kms City Hyderabad Owner One Accident None Color None

Advanced Evaluation Conditions

Transmission, Suspension, Steering, Frame, Engine, Electrical, Car Interior, Car Exterior, Brakes, AC

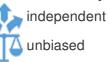
Disclaimer

ANGE BOOK VALUE	's First & Only Algorithmic Prici	ng Engine for Used Automobiles ED 💣 DATA DRIVEN	Cortificato		
			Order ID: 188109 21 Aug 2019		
New Vehicle Price Now Rs. 10,07,718	New Vehicle Price Then Rs. 9,59,553	Total Cost of Ownership Rs. 7,61,519	What Others Paid Rs. 6,86,700		
Next 3 Year Depre	ciation of Vehicle				
Estimated Buying Price From Dealer		Estimated Selling Price	Estimated Selling Price To Dealer		
2020	Rs.4,73,083	2020	Rs.4,25,763		
2021	Rs.4,17,538	2021	Rs.3,75,774		
2022	Rs.3,71,918	2022	Rs.3,34,718		

Disclaimer



India's First & Only Algorithmic Pricing Engine for Used Automobile



data driven





Order ID: 188109 21 Aug 2019



Similar Listings for Past 60 Days

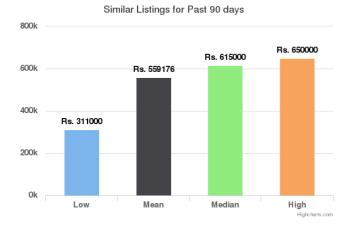
Similar Orders for Past 60 Days

No Data Available

Similar Listings for Past 90 Days

Similar Orders for Past 90 Days

Disclaimer



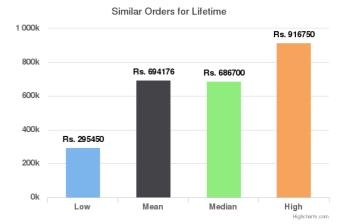
Similar Orders for Past 90 days



Similar Listings for Lifetime



Similar Orders for Lifetime



Disclaimer



INDEPENDENT INDEPENDENT UNBIASED

ED 💣 DATA DRIVEN



WORLDWIDE Order ID : 188109 21 Aug 2019

- a service by droom in

Component Health Check

A vehicle undergoes enormous wear and tear with time. It is often imperative to inspect and replace parts of the vehicle on a timely basis to keep it in prime condition. These aspects often go unnoticed and become real pain points with time. Use the Component Health Check for maintaining your vehicle components without any hassles. It would provide the list of parts to be inspected every subsequent year based on their age to help you find out the parts needing replacement.

Disclaimer

The Orange Book Value or any pricing or valuation mentioned in the report is an indicative pricing, generated based on proprietary patented methodology of Droom and/ or its affiliates/partners/subsidiaries. The actual price of the vehicle/ mobile device may vary based on actual condition of the vehicle/ mobile device and several other parameters. Droom cannot be held responsible for any losses incurred or liabilities arising by the party relying on this report.



https://orangebookvalue.com



Disclaimer

The Orange Book Value or any pricing or valuation mentioned in the report is an indicative pricing, generated based on proprietary patented methodology of Droom and/ or its affiliates/partners/subsidiaries. The actual price of the vehicle/ mobile device may vary based on actual condition of the vehicle/ mobile device and several other parameters. Droom cannot be held responsible for any losses incurred or liabilities arising by the party relying on this report.

- a service by droom in



https://orangebookvalue.com



India's First & Only Algorithmic Pricing Engine for Used Automobiles

Independent







Order ID : 188109 21 Aug 2019

Glossary

New Vehicle Price Now: This provides the current On-Road Price of a new vehicle of the same Make-Model-Trim

New Vehicle Price Then: This provides the On-Road Price of the vehicle at the time it was purchased in brand new condition.

Total Cost of Ownership: This provides the total cost of owning this vehicle which includes the cost of running this vehicle and its maintenance cost over the next 5 years

What Others Paid: This provides an estimated value of the price paid by others for a similar used vehicle. However, the final valuation provided might vary based on the city, condition of the car and many other factors.

Next 3 Year Depreciation of the Vehicle: This provides an estimated price that your used vehicle would fetch or an estimated price that you would have to pay for a similar vehicle over the next 3 years.

Similar Listings for Past 60 days/Past 90 days/Lifetime: This provides some data points regarding similar vehicles that have been listed on Droom in the respective duration. Low and High provide the Lowest and the Highest Values Quoted for similar vehicles whereas Mean and Median indicate the average and median values.

Similar Orders for Past 60 days/Past 90 days/Lifetime: This provides some data points regarding similar vehicles that have been sold on Droom in the respective duration. Low and High provide the Lowest and the Highest Values at which similar vehicles have been sold whereas Mean and Median indicate the average and median values.

Component Health Check: This provides a list of parts that are advised to be inspected every subsequent year based on their age. This would help you find out the parts needing maintenance/replacement.

Disclaimer

Disclaimer