

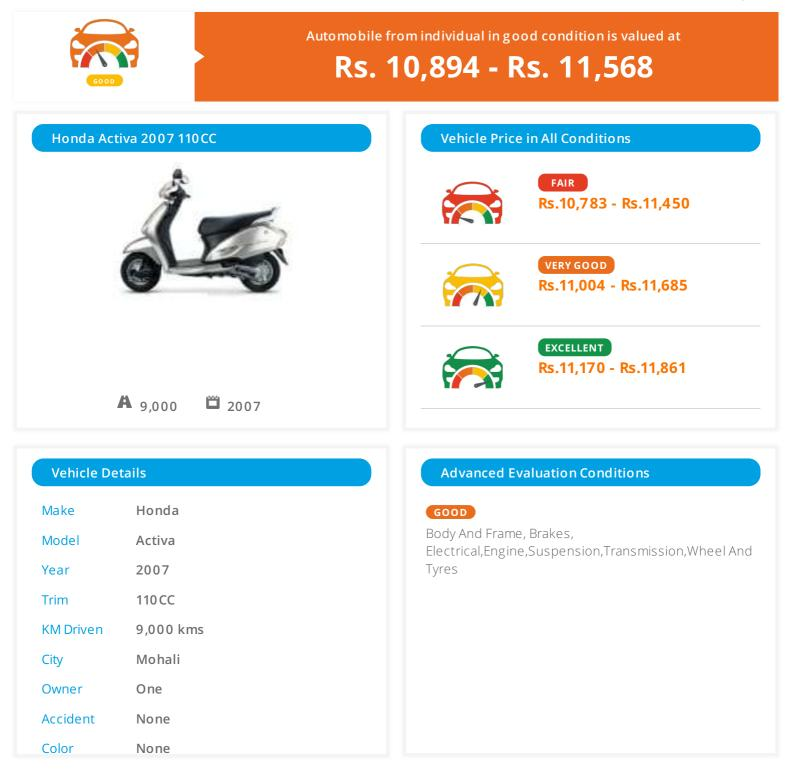
INDEPENDENT

💣 DATA DRIVEN



Order ID : 193363

20 Sep 2019



Disclaimer





Resale ka MRP	India's First	: & Only Algorithmic Pricing En	gine for Used Automobiles	Cortificate
				Order ID : 193363
				20 Sep 2019
New V Price I NA	/ehicle Now	New Vehicle Price Then Rs. 38,578	Total Cost of Ownership NA	What Others Paid Rs. 23,000
Next 3 Year Depreciation of Vehicle				
Estimated Buying Price From Individual			Estimated Selling Price To Individual	
2020		Rs.10,277	2020	Rs.10,074
2021		Rs.9,689	2021	Rs.9,498
2022		Rs.9,208	2022	Rs.9,026

Disclaimer







independent

DATA DRIVEN

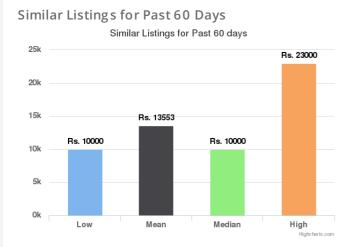
5k

0k



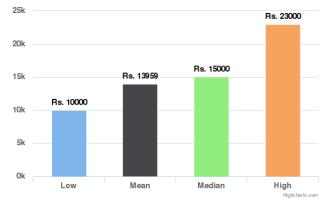
Order ID : 193363

20 Sep 2019



Similar Listings for Past 90 Days

Similar Listings for Past 90 days



Similar Listings for Lifetime Similar Listings for Lifetime

60k 50k Rs. 48000 40k 30k 20k Rs. 17623 10k Rs. 9500 0k Low Mean Median High High Similar Orders for Past 60 days
20k

15k

Rs. 12500
Rs. 12500
10k
Rs. 9000

Similar Orders for Past 90 Days

Low

Similar Orders for Past 60 Days

Similar Orders for Past 90 days

Median

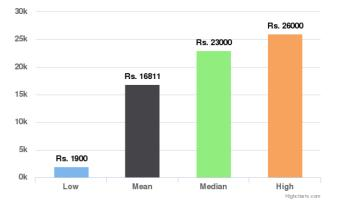
High

Mean



Similar Orders for Lifetime

Similar Orders for Lifetime



Disclaimer







India's First & Only Algorithmic Pricing Engine for Used Automobiles

independent 🛛 🏧 Unbiased

🔗 DATA DRIVEN



Order ID: 193363 20 Sep 2019

Component Health Check

A vehicle undergoes enormous wear and tear with time. It is often imperative to inspect and replace parts of the vehicle on a timely basis to keep it in prime condition. These aspects often go unnoticed and become real pain points with time. Use the Component Health Check for maintaining your vehicle components without any hassles. It would provide the list of parts to be inspected every subsequent year based on their age to help you find out the parts needing replacement.



Disclaimer







Order ID: 193363 20 Sep 2019

Glossary

New Vehicle Price Now: This provides the current On-Road Price of a new vehicle of the same Make-Model-Trim

New Vehicle Price Then: This provides the On-Road Price of the vehicle at the time it was purchased in brand new condition.

Total Cost of Ownership: This provides the total cost of owning this vehicle which includes the cost of running this vehicle and its maintenance cost over the next 5 years

What Others Paid: This provides an estimated value of the price paid by others for a similar used vehicle. However, the final valuation provided might vary based on the city, condition of the car and many other factors.

Next 3 Year Depreciation of the Vehicle: This provides an estimated price that your used vehicle would fetch or an estimated price that you would have to pay for a similar vehicle over the next 3 years.

Similar Listings for Past 60 days/Past 90 days/Lifetime: This provides some data points regarding similar vehicles that have been listed on Droom in the respective duration. Low and High provide the Lowest and the Highest Values Quoted for similar vehicles whereas Mean and Median indicate the average and median values.

Similar Orders for Past 60 days/Past 90 days/Lifetime: This provides some data points regarding similar vehicles that have been sold on Droom in the respective duration. Low and High provide the Lowest and the Highest Values at which similar vehicles have been sold whereas Mean and Median indicate the average and median values.

Component Health Check: This provides a list of parts that are advised to be inspected every subsequent year based on their age. This would help you find out the parts needing maintenance/replacement.

Disclaimer



