

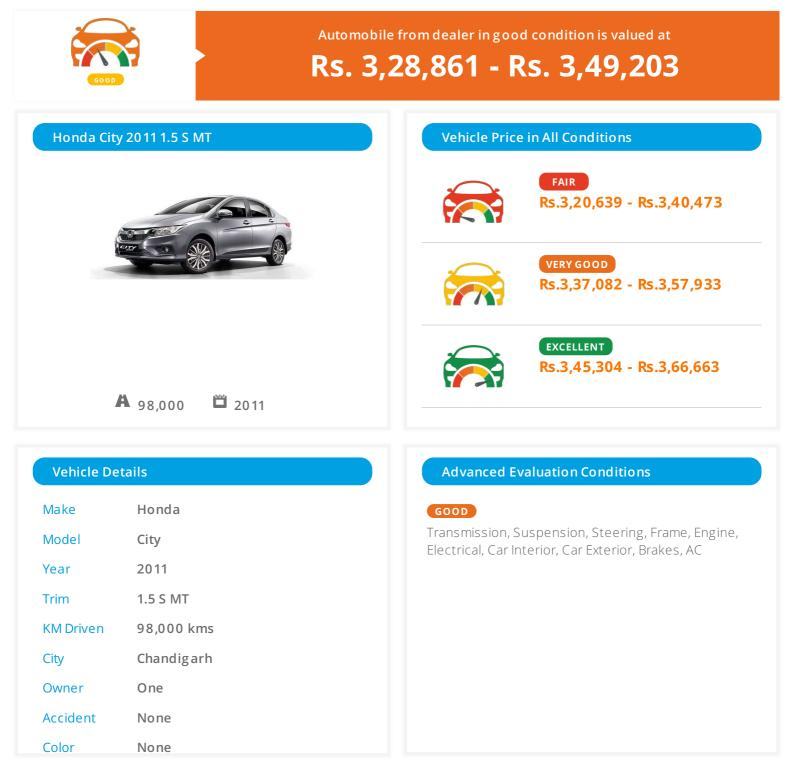
INDEPENDENT

UNBIASED 💣 DATA DRIVEN



Order ID : 194722

28 Sep 2019



#### Disclaimer





CRANGE BOOK VALUE Resale ka MRP	India's First & Only	Algorithmic Pricing	g Engine for Used Automobiles	Cortificate
				Order ID : 194722
				28 Sep 2019
New V	rehicle Now	New Vehicle Price Then	Total Cost of Ownership	What Others Paid
NA	F	Rs. 9,26,366	Rs. 5,32,481	Rs. 3,76,200
	Depreciation of Vel		Fatimate d Calling Drive	To Declar
Estimated Buy	ing Price From Dea	ler	Estimated Selling Price	To Dealer
2020	Rs.3,	08,978	2020	Rs.2,78,087
2021	Rs.2,	76,266	2021	Rs.2,48,646
2022	Rs.2,	59,175	2022	Rs.2,33,264

## Disclaimer







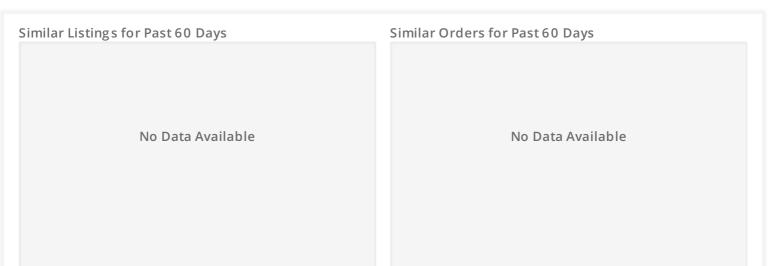
UNBIASED

independent

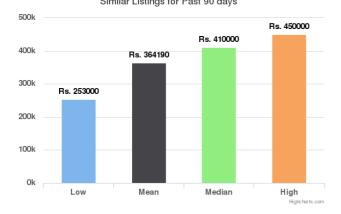
S DATA DRIVEN



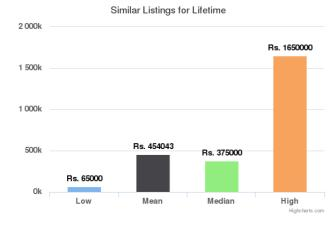
28 Sep 2019



Similar Listings for Past 90 Days Similar Listings for Past 90 days



## Similar Listings for Lifetime



## Similar Orders for Past 90 Days

No Data Available	

#### Similar Orders for Lifetime

Enecune
No Data Available

## Disclaimer







India's First & Only Algorithmic Pricing Engine for Used Automobiles

independent 🖓 Unbiased

S DATA DRIVEN



Order ID: 194722 28 Sep 2019

# **Component Health Check**

A vehicle undergoes enormous wear and tear with time. It is often imperative to inspect and replace parts of the vehicle on a timely basis to keep it in prime condition. These aspects often go unnoticed and become real pain points with time. Use the Component Health Check for maintaining your vehicle components without any hassles. It would provide the list of parts to be inspected every subsequent year based on their age to help you find out the parts needing replacement.



#### Disclaimer







Order ID: 194722 28 Sep 2019

## Glossary

New Vehicle Price Now: This provides the current On-Road Price of a new vehicle of the same Make-Model-Trim

**New Vehicle Price Then:** This provides the On-Road Price of the vehicle at the time it was purchased in brand new condition.

**Total Cost of Ownership:** This provides the total cost of owning this vehicle which includes the cost of running this vehicle and its maintenance cost over the next 5 years

**What Others Paid:** This provides an estimated value of the price paid by others for a similar used vehicle. However, the final valuation provided might vary based on the city, condition of the car and many other factors.

**Next 3 Year Depreciation of the Vehicle:** This provides an estimated price that your used vehicle would fetch or an estimated price that you would have to pay for a similar vehicle over the next 3 years.

**Similar Listings for Past 60 days/Past 90 days/Lifetime:** This provides some data points regarding similar vehicles that have been listed on Droom in the respective duration. Low and High provide the Lowest and the Highest Values Quoted for similar vehicles whereas Mean and Median indicate the average and median values.

**Similar Orders for Past 60 days/Past 90 days/Lifetime:** This provides some data points regarding similar vehicles that have been sold on Droom in the respective duration. Low and High provide the Lowest and the Highest Values at which similar vehicles have been sold whereas Mean and Median indicate the average and median values.

**Component Health Check:** This provides a list of parts that are advised to be inspected every subsequent year based on their age. This would help you find out the parts needing maintenance/replacement.

## Disclaimer

