

independent

🗳 DATA DRIVEN



Order ID : 194861

30 Sep 2019



Automobile from dealer in good condition is valued at **Rs. 3,48,083 - Rs. 3,69,614**

Tata Safari 2010 4X2 GX DICOR 2.2 VTT	Vehicle Price in All Conditions	
	FAIR Rs.3,39,381 - Rs.3,60,374	
	VERY GOOD Rs.3,56,785 - Rs.3,78,855	
A 80,000 🛱 2010	EXCELLENT Rs.3,65,488 - Rs.3,88,095	
Vehicle Details	Advanced Evaluation Conditions	
Make Tata	GOOD Transmission, Suspension, Steering, Frame, Engine,	
Model Safari	Electrical, Car Interior, Car Exterior, Brakes, AC	
Year 2010		

Disclaimer

Trim

City

Owner

Accident

Color

KM Driven

The Orange Book Value or any pricing or valuation mentioned in the report is an indicative pricing, generated based on proprietary patented methodology of Droom and/ or its affiliates/partners/subsidiaries. The actual price of the vehicle/ mobile device may vary based on actual condition of the vehicle/ mobile device and several other parameters. Droom cannot be held responsible for any losses incurred or liabilities arising by the party relying on this report.



4X2 GX DICOR 2.2 VTT

80,000 kms

Bangalore

One

None

None



CRANGE BOOK VALUE Resale ka MRP	India's First & On	ly Algorithmic Pricing	Engine for Used Automobiles	Cortificate	
				Order ID : 194861	
				30 Sep 2019	
New V	rehicle (Now	New Vehicle Price Then	Total Cost of Ownership	What Others Paid	
NA		Rs. 11,85,645	Rs. 5,45,664	Rs. 2,19,000	
Next 3 Year Depreciation of Vehicle					
Estimated Buying Price From Dealer		Estimated Selling Price	To Dealer		
2020	Rs.:	3,02,944	2020	Rs.2,72,637	
2021	Rs.2	2,85,397	2021	Rs.2,56,846	
2022	Rs.2	2,67,682	2022	Rs.2,40,903	

Disclaimer





INDEPENDENT

DATA DRIVEN



Order ID : 194861

30 Sep 2019



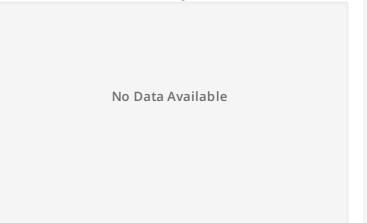
Similar Listings for Past 90 Days



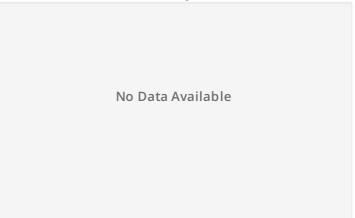
Similar Listings for Lifetime



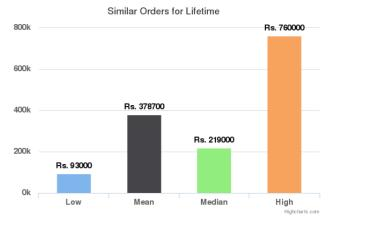
Similar Orders for Past 60 Days



Similar Orders for Past 90 Days



Similar Orders for Lifetime



Disclaimer







India's First & Only Algorithmic Pricing Engine for Used Automobiles

independent 🖓 Unbiased

🗳 DATA DRIVEN



Order ID: 194861 30 Sep 2019

Component Health Check

A vehicle undergoes enormous wear and tear with time. It is often imperative to inspect and replace parts of the vehicle on a timely basis to keep it in prime condition. These aspects often go unnoticed and become real pain points with time. Use the Component Health Check for maintaining your vehicle components without any hassles. It would provide the list of parts to be inspected every subsequent year based on their age to help you find out the parts needing replacement.



Disclaimer







Order ID: 194861 30 Sep 2019

Glossary

New Vehicle Price Now: This provides the current On-Road Price of a new vehicle of the same Make-Model-Trim

New Vehicle Price Then: This provides the On-Road Price of the vehicle at the time it was purchased in brand new condition.

Total Cost of Ownership: This provides the total cost of owning this vehicle which includes the cost of running this vehicle and its maintenance cost over the next 5 years

What Others Paid: This provides an estimated value of the price paid by others for a similar used vehicle. However, the final valuation provided might vary based on the city, condition of the car and many other factors.

Next 3 Year Depreciation of the Vehicle: This provides an estimated price that your used vehicle would fetch or an estimated price that you would have to pay for a similar vehicle over the next 3 years.

Similar Listings for Past 60 days/Past 90 days/Lifetime: This provides some data points regarding similar vehicles that have been listed on Droom in the respective duration. Low and High provide the Lowest and the Highest Values Quoted for similar vehicles whereas Mean and Median indicate the average and median values.

Similar Orders for Past 60 days/Past 90 days/Lifetime: This provides some data points regarding similar vehicles that have been sold on Droom in the respective duration. Low and High provide the Lowest and the Highest Values at which similar vehicles have been sold whereas Mean and Median indicate the average and median values.

Component Health Check: This provides a list of parts that are advised to be inspected every subsequent year based on their age. This would help you find out the parts needing maintenance/replacement.

Disclaimer



