

independent

🗳 DATA DRIVEN



Order ID: 197800

16 Oct 2019



Automobile from individual in very good condition is valued at **Rs. 1,72,001 - Rs. 1,82,640**

Reneg	ade Commando Classic 2018 280CC	Vehicle Price in All Conditions	
		FAIR Rs.1,66,866 - Rs.1,77,188	
ž		GOOD Rs.1,69,433 - Rs.1,79,913	
		EXCELLENT Rs.1,74,568 - Rs.1,85,366	
	A		
	▲ 4,600 □ 2018		
ehicle De		Advanced Evaluation Conditions	
hicle De		Advanced Evaluation Conditions	
	etails	Advanced Evaluation Conditions VERY-GOOD Body And Frame, Brakes,	
hicle De ce del	etails UM	Advanced Evaluation Conditions	
e <mark>hicle De</mark> «e	etails UM Renegade Commando Classic	Advanced Evaluation Conditions VERY-GOOD Body And Frame, Brakes, Electrical,Engine,Suspension,Transmission,Wheel	
e <mark>hicle De</mark> ke del r	uM Renegade Commando Classic 2018	Advanced Evaluation Conditions VERY-GOOD Body And Frame, Brakes, Electrical,Engine,Suspension,Transmission,Wheel	
i <mark>hicle De</mark> ke del r	etails UM Renegade Commando Classic 2018 280CC	Advanced Evaluation Conditions VERY-GOOD Body And Frame, Brakes, Electrical,Engine,Suspension,Transmission,Wheel	
h <mark>icle De</mark> e el	etails UM Renegade Commando Classic 2018 280CC 4,600 kms	Advanced Evaluation Conditions VERY-GOOD Body And Frame, Brakes, Electrical,Engine,Suspension,Transmission,Wheel	

Disclaimer

Color

The Orange Book Value or any pricing or valuation mentioned in the report is an indicative pricing, generated based on proprietary patented methodology of Droom and/ or its affiliates/partners/subsidiaries. The actual price of the vehicle/ mobile device may vary based on actual condition of the vehicle/ mobile device and several other parameters. Droom cannot be held responsible for any losses incurred or liabilities arising by the party relying on this report.



None



ORANGE BOOK VALUE Resale ka MRP	India's First & Only	Algorithmic Pricing	g Engine for Used Automobiles	Cortificate	
				Order ID: 197800	
				10 0 0 0 0 0 0 0 0 0	
New Vehicle Price Now		New Vehicle Price Then	Total Cost of Ownership	What Others Paid	
Rs. 2,34,207		Rs. 2,20,547	NA	Rs. 1,99,348	
Next 3 Year Depreciation of Vehicle Estimated Buying Price From Individual			Estimated Selling Price	Estimated Selling Price To Individual	
2020	Rs.1,	40,965	2020	Rs.1,38,186	
2021	Rs.1,	30,550	2021	Rs.1,27,977	
2022	Rs.1,	20,668	2022	Rs.1,18,289	

Disclaimer







INDEPENDENT

DATA DRIVEN



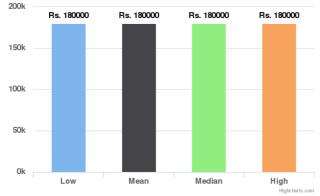
16 Oct 2019

 Similar Listings for Past 60 Days
 Similar Orders for Past 60 Days

 No Data Available
 No Data Available



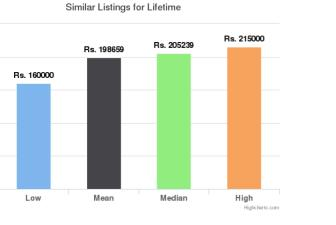
Similar Listings for Lifetime

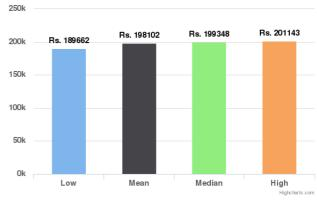


Similar Orders for Past 90 Days

No Data Available

Similar Orders for Lifetime





Similar Orders for Lifetime

Disclaimer

250k

200k

150k

100k

50k

Ok







India's First & Only Algorithmic Pricing Engine for Used Automobiles

NDEPENDENT UNBIASED

🔗 DATA DRIVEN



Order ID: 197800 16 Oct 2019

Component Health Check

A vehicle undergoes enormous wear and tear with time. It is often imperative to inspect and replace parts of the vehicle on a timely basis to keep it in prime condition. These aspects often go unnoticed and become real pain points with time. Use the Component Health Check for maintaining your vehicle components without any hassles. It would provide the list of parts to be inspected every subsequent year based on their age to help you find out the parts needing replacement.



Disclaimer







Order ID: 197800

Glossary

New Vehicle Price Now: This provides the current On-Road Price of a new vehicle of the same Make-Model-Trim

New Vehicle Price Then: This provides the On-Road Price of the vehicle at the time it was purchased in brand new condition.

Total Cost of Ownership: This provides the total cost of owning this vehicle which includes the cost of running this vehicle and its maintenance cost over the next 5 years

What Others Paid: This provides an estimated value of the price paid by others for a similar used vehicle. However, the final valuation provided might vary based on the city, condition of the car and many other factors.

Next 3 Year Depreciation of the Vehicle: This provides an estimated price that your used vehicle would fetch or an estimated price that you would have to pay for a similar vehicle over the next 3 years.

Similar Listings for Past 60 days/Past 90 days/Lifetime: This provides some data points regarding similar vehicles that have been listed on Droom in the respective duration. Low and High provide the Lowest and the Highest Values Quoted for similar vehicles whereas Mean and Median indicate the average and median values.

Similar Orders for Past 60 days/Past 90 days/Lifetime: This provides some data points regarding similar vehicles that have been sold on Droom in the respective duration. Low and High provide the Lowest and the Highest Values at which similar vehicles have been sold whereas Mean and Median indicate the average and median values.

Component Health Check: This provides a list of parts that are advised to be inspected every subsequent year based on their age. This would help you find out the parts needing maintenance/replacement.

Disclaimer

