

UNBIASED

INDEPENDENT

🗳 DATA DRIVEN





Order ID: 221177 31 Dec 2019

bilo from

Automobile from individual in excellent condition is valued at Rs. 1,28,628 - Rs. 1,36,584

Yamaha Yzf-r15 V3 2019 150 CC ABS		Vehicle Price in All Conditions	
		FAIR Rs.1,22,953 - Rs.1,30,559	
	Vanna Color	GOOD Rs.1,24,845 - Rs.1,32,567	
	A 5,293 🛱 2019	VERY GOOD Rs.1,26,736 - Rs.1,34,576	
Vehicle De	tails	Advanced Evaluation Conditions	
Vehicle De Make	<mark>tails</mark> Yamaha	Advanced Evaluation Conditions	
Make		EXCELLENT Body And Frame, Brakes,	
Make Model	Yamaha	EXCELLENT	
Make Model Year	Yamaha Yzf-r15 V3	EXCELLENT Body And Frame, Brakes, Electrical,Engine,Suspension,Transmission,Wheel And	
	Yamaha Yzf-r15 V3 2019	EXCELLENT Body And Frame, Brakes, Electrical,Engine,Suspension,Transmission,Wheel And	
Make Model Year Trim KM Driven	Yamaha Yzf-r15 V3 2019 150 CC ABS	EXCELLENT Body And Frame, Brakes, Electrical,Engine,Suspension,Transmission,Wheel And	
Make Model Year Trim	Yamaha Yzf-r15 V3 2019 150 CC ABS 5,293 kms	EXCELLENT Body And Frame, Brakes, Electrical,Engine,Suspension,Transmission,Wheel And	

Disclaimer

Color

The Orange Book Value or any pricing or valuation mentioned in the report is an indicative pricing, generated based on proprietary patented methodology of Droom and/ or its affiliates/partners/subsidiaries. The actual price of the vehicle/ mobile device may vary based on actual condition of the vehicle/ mobile device and several other parameters. Droom cannot be held responsible for any losses incurred or liabilities arising by the party relying on this report.



Racing Blue



ORANGE BOOK VALUE Resale ka MRP	India's First &		gine for Used Automobiles	Cartificate		
				Order ID: 221177 31 Dec 2019		
New V Price I Rs. 1,62,5		New Vehicle Price Then Rs. 1,62,507	Total Cost of Ownership NA	What Others Paid Rs. 1,28,850		
Next 3 Year Depreciation of Vehicle Estimated Buying Price From Individual Estimated Selling Price To Individual						
2020	ing Price From	וחמועומעמו	Estimated Selling Price To			
	F	ls.1,16,116		Rs.1,13,824		
2021	R	s.98,970	2021	Rs.97,016		
2022	F	s.80,992	2022	Rs.79,393		

Disclaimer







independent

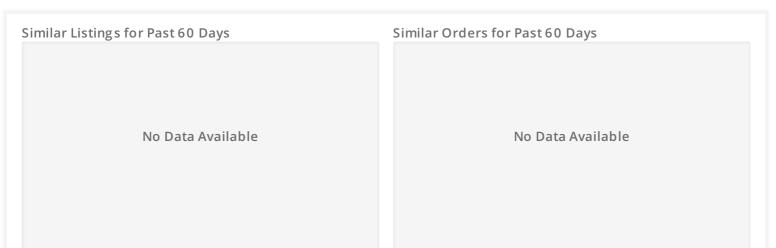
🔗 DATA DRIVEN





Order ID : 221177

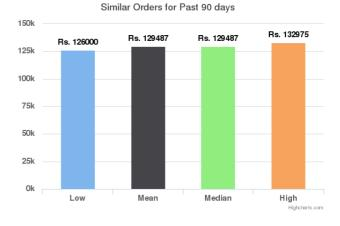
31 Dec 2019



Similar Listings for Past 90 Days

No Data Available

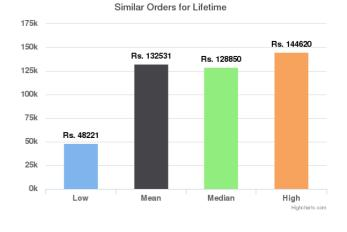








Similar Orders for Lifetime



Disclaimer





NDEPENDENT UNBIASED

🔗 DATA DRIVEN





Order ID: 221177 31 Dec 2019

Component Health Check

A vehicle undergoes enormous wear and tear with time. It is often imperative to inspect and replace parts of the vehicle on a timely basis to keep it in prime condition. These aspects often go unnoticed and become real pain points with time. Use the Component Health Check for maintaining your vehicle components without any hassles. It would provide the list of parts to be inspected every subsequent year based on their age to help you find out the parts needing replacement.



Disclaimer









Order ID : 221177

31 Dec 2019

Glossary

New Vehicle Price Now: This provides the current On-Road Price of a new vehicle of the same Make-Model-Trim

DATA DRIVEN

New Vehicle Price Then: This provides the On-Road Price of the vehicle at the time it was purchased in brand new condition.

Total Cost of Ownership: This provides the total cost of owning this vehicle which includes the cost of running this vehicle and its maintenance cost over the next 5 years

What Others Paid: This provides an estimated value of the price paid by others for a similar used vehicle. However, the final valuation provided might vary based on the city, condition of the car and many other factors.

Next 3 Year Depreciation of the Vehicle: This provides an estimated price that your used vehicle would fetch or an estimated price that you would have to pay for a similar vehicle over the next 3 years.

Similar Listings for Past 60 days/Past 90 days/Lifetime: This provides some data points regarding similar vehicles that have been listed on Droom in the respective duration. Low and High provide the Lowest and the Highest Values Quoted for similar vehicles whereas Mean and Median indicate the average and median values.

Similar Orders for Past 60 days/Past 90 days/Lifetime: This provides some data points regarding similar vehicles that have been sold on Droom in the respective duration. Low and High provide the Lowest and the Highest Values at which similar vehicles have been sold whereas Mean and Median indicate the average and median values.

Component Health Check: This provides a list of parts that are advised to be inspected every subsequent year based on their age. This would help you find out the parts needing maintenance/replacement.

Disclaimer

