

UNBIASED

independent

🗳 DATA DRIVEN



TRUSTED BY 300 Mil+ USERS WORLDWIDE

Order ID: 223476 14 Jan 2020



Automobile from dealer in good condition is valued at Rs. 3,74,816 - Rs. 3,98,000

Toyota Co	rolla Altis 2010 1.8 G	Vehicle Price in All Conditions		
-		FAIR Rs.3,65,445 - Rs.3,88,050		
		VERY GOOD Rs.3,84,186 - Rs.4,07,950		
£	<b>1</b> ,50,000 <b>2</b> 010	EXCELLENT Rs.3,93,557 - Rs.4,17,900		
Vehicle Details		Advanced Evaluation Conditions		
Make	Toyota	GOOD		
Model	Corolla Altis	Transmission, Suspension, Steering, Frame, Engine, Electrical, Car Interior, Car Exterior, Brakes, AC		
Year	2010	Lietheal, car interior, car exterior, brakes, AC		
Trim	1.8 G			
KM Driven	1,50,000 kms			
City	Pune			

### Disclaimer

Owner

Accident

Color

The Orange Book Value or any pricing or valuation mentioned in the report is an indicative pricing, generated based on proprietary patented methodology of Droom and/ or its affiliates/partners/subsidiaries. The actual price of the vehicle/ mobile device may vary based on actual condition of the vehicle/ mobile device and several other parameters. Droom cannot be held responsible for any losses incurred or liabilities arising by the party relying on this report.



One

None

Golden



ORANGE BOOK VALUE Resale ka MRP	India's First & Only Algorithmic Pricing Engine for Used Automobiles			Carteficate		
				<b>Order ID : 223476</b> 14 Jan 2020		
New Vehicle Price Now NA		New Vehicle Price Then Rs. 13,67,208	Total Cost of Ownership Rs. 8,34,828	What Others Paid Rs. 4,80,000		
Next 3 Year Depreciation of Vehicle   Estimated Buying Price From Dealer   Estimated Selling Price To Dealer						
2021	Rs	.4,20,551	2021	Rs.3,78,476		
2022	Rs	.3,94,504	2022	Rs.3,55,035		
2023	Rs	.3,55,450	2023	Rs.3,19,888		

### Disclaimer







INDEPENDENT

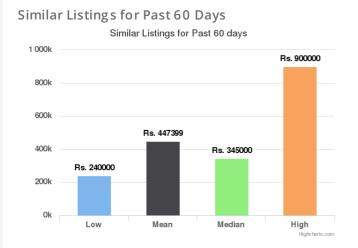
🔗 DATA DRIVEN





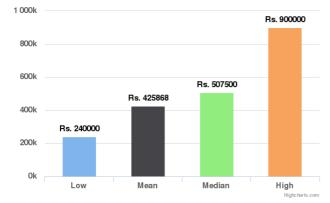
### Order ID : 223476

14 Jan 2020



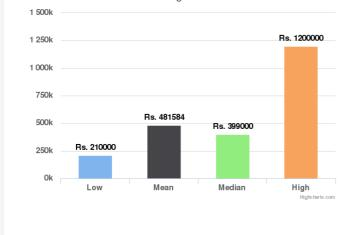
#### Similar Listings for Past 90 Days

Similar Listings for Past 90 days

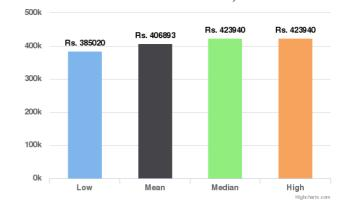


# Similar Listings for Lifetime

Similar Listings for Lifetime

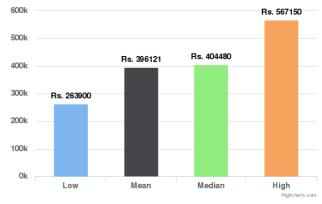


Similar Orders for Past 60 Days Similar Orders for Past 60 days



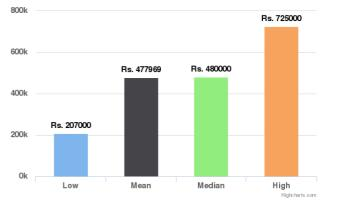
### Similar Orders for Past 90 Days

Similar Orders for Past 90 days



# Similar Orders for Lifetime

Similar Orders for Lifetime



### Disclaimer







🚸 INDEPENDENT

🔗 DATA DRIVEN





## **Component Health Check**

A vehicle undergoes enormous wear and tear with time. It is often imperative to inspect and replace parts of the vehicle on a timely basis to keep it in prime condition. These aspects often go unnoticed and become real pain points with time. Use the Component Health Check for maintaining your vehicle components without any hassles. It would provide the list of parts to be inspected every subsequent year based on their age to help you find out the parts needing replacement.



### Disclaimer









14 Jan 2020

### Glossary

New Vehicle Price Now: This provides the current On-Road Price of a new vehicle of the same Make-Model-Trim

DATA DRIVEN

**New Vehicle Price Then:** This provides the On-Road Price of the vehicle at the time it was purchased in brand new condition.

**Total Cost of Ownership:** This provides the total cost of owning this vehicle which includes the cost of running this vehicle and its maintenance cost over the next 5 years

**What Others Paid:** This provides an estimated value of the price paid by others for a similar used vehicle. However, the final valuation provided might vary based on the city, condition of the car and many other factors.

**Next 3 Year Depreciation of the Vehicle:** This provides an estimated price that your used vehicle would fetch or an estimated price that you would have to pay for a similar vehicle over the next 3 years.

**Similar Listings for Past 60 days/Past 90 days/Lifetime:** This provides some data points regarding similar vehicles that have been listed on Droom in the respective duration. Low and High provide the Lowest and the Highest Values Quoted for similar vehicles whereas Mean and Median indicate the average and median values.

**Similar Orders for Past 60 days/Past 90 days/Lifetime:** This provides some data points regarding similar vehicles that have been sold on Droom in the respective duration. Low and High provide the Lowest and the Highest Values at which similar vehicles have been sold whereas Mean and Median indicate the average and median values.

**Component Health Check:** This provides a list of parts that are advised to be inspected every subsequent year based on their age. This would help you find out the parts needing maintenance/replacement.

#### Disclaimer

