

UNBIASED

INDEPENDENT

🗳 DATA DRIVEN



TRUSTED BY 300 Mil+ USERS WORLDWIDE

Order ID : 223784

15 Jan 2020



Automobile from dealer in good condition is valued at **Rs. 7,84,200 - Rs. 8,32,707**

Toyota Innova 2013 2.5 VX 7 STR BS IV		Vehicle Price in All Conditions		
-	A CAL	FAIR Rs.7,64,595 - Rs.8,11,890		
		VERY GOOD Rs.8,03,805 - Rs.8,53,525		
	1 ,05,398 🛱 2013	EXCELLENT Rs.8,23,410 - Rs.8,74,343		
Vehicle Details		Advanced Evaluation Conditions		
Make	Toyota	GOOD		
Model	Innova	Transmission, Suspension, Steering, Frame, Engine, Electrical, Car Interior, Car Exterior, Brakes, AC		
Year	2013	Electrical, car interior, car Exterior, Drakes, AC		
Trim	2.5 VX 7 ST R BS IV			
KM Driven	1,05,398 kms			

Disclaimer

City

Owner

Accident

Color

The Orange Book Value or any pricing or valuation mentioned in the report is an indicative pricing, generated based on proprietary patented methodology of Droom and/ or its affiliates/partners/subsidiaries. The actual price of the vehicle/ mobile device may vary based on actual condition of the vehicle/ mobile device and several other parameters. Droom cannot be held responsible for any losses incurred or liabilities arising by the party relying on this report.



Faridabad

One

None

Golden



ORANGE BOOK VALUE Resale ka MRP	India's First & Oi		ngine for Used Automobiles DATA DRIVEN	Cartificate		
				Order ID : 223784 15 Jan 2020		
New V Price N NA		New Vehicle Price Then Rs. 16,82,109	Total Cost of Ownership Rs. 11,36,633	What Others Paid Rs. 10,80,500		
Next 3 Year Depreciation of Vehicle Estimated Buying Price From Dealer Estimated Selling Price To Dealer						
2021	Rs.	7,73,253	2021	Rs.6,95,953		
2022	Rs.	7,11,999	2022	Rs.6,40,822		
2023	Rs.	6,32,299	2023	Rs.5,69,091		

Disclaimer





independent

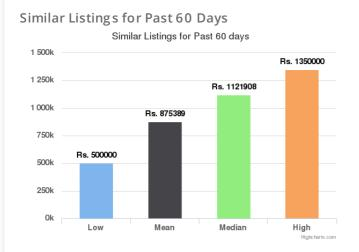
🗳 DATA DRIVEN





Order ID : 223784

15 Jan 2020



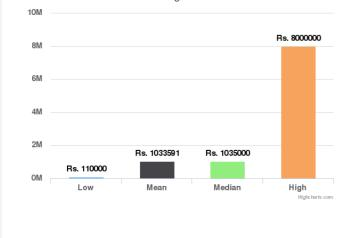
Similar Listings for Past 90 Days

Similar Listings for Past 90 days



Similar Listings for Lifetime

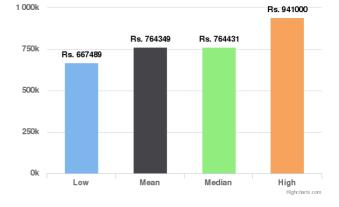
Similar Listings for Lifetime





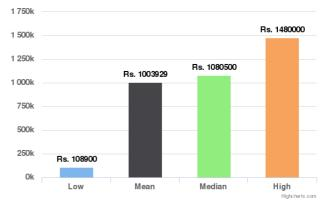
Similar Orders for Past 90 Days

Similar Orders for Past 90 days



Similar Orders for Lifetime

Similar Orders for Lifetime



Disclaimer







🚸 INDEPENDENT

🔗 DATA DRIVEN





Order ID: 223784 15 Jan 2020

Component Health Check

A vehicle undergoes enormous wear and tear with time. It is often imperative to inspect and replace parts of the vehicle on a timely basis to keep it in prime condition. These aspects often go unnoticed and become real pain points with time. Use the Component Health Check for maintaining your vehicle components without any hassles. It would provide the list of parts to be inspected every subsequent year based on their age to help you find out the parts needing replacement.



Disclaimer









15 Jan 2020

Glossary

New Vehicle Price Now: This provides the current On-Road Price of a new vehicle of the same Make-Model-Trim

DATA DRIVEN

New Vehicle Price Then: This provides the On-Road Price of the vehicle at the time it was purchased in brand new condition.

Total Cost of Ownership: This provides the total cost of owning this vehicle which includes the cost of running this vehicle and its maintenance cost over the next 5 years

What Others Paid: This provides an estimated value of the price paid by others for a similar used vehicle. However, the final valuation provided might vary based on the city, condition of the car and many other factors.

Next 3 Year Depreciation of the Vehicle: This provides an estimated price that your used vehicle would fetch or an estimated price that you would have to pay for a similar vehicle over the next 3 years.

Similar Listings for Past 60 days/Past 90 days/Lifetime: This provides some data points regarding similar vehicles that have been listed on Droom in the respective duration. Low and High provide the Lowest and the Highest Values Quoted for similar vehicles whereas Mean and Median indicate the average and median values.

Similar Orders for Past 60 days/Past 90 days/Lifetime: This provides some data points regarding similar vehicles that have been sold on Droom in the respective duration. Low and High provide the Lowest and the Highest Values at which similar vehicles have been sold whereas Mean and Median indicate the average and median values.

Component Health Check: This provides a list of parts that are advised to be inspected every subsequent year based on their age. This would help you find out the parts needing maintenance/replacement.

Disclaimer

