

independent

🗳 DATA DRIVEN





Order ID : 225350

19 Jan 2020

Automobile from dealer in good condition is valued at Rs. 3,39,844 - Rs. 3,60,865					
Hyundai I2	20 2012 ASTA 1.4 AT	Vehicle Price in All Conditions			
		FAIR Rs.3,31,347 - Rs.3,51,843			
		VERY GOOD Rs.3,48,340 - Rs.3,69,887			
Vehicle De	A 75,906 D 2012	EXCELLENT Rs.3,56,836 - Rs.3,78,909 Advanced Evaluation Conditions			
Make	Hyundai	GOOD			
Model	120	Transmission, Suspension, Steering, Frame, Engine,			
Year	2012	Electrical, Car Interior, Car Exterior, Brakes, AC			
Trim	ASTA 1.4 AT				
KM Driven	75,906 kms				
City	Gurgaon				
Owner	One				
Accident	None				
Color	White				

Disclaimer





ORANGE BOOK VALUE Resale ka MRP	India's First & Only	Algorithmic Pricing	Engine for Used Automobiles	Cartificate	
				Order ID : 225350 19 Jan 2020	
New Vehicle Price Now NA		New Vehicle Price Then Rs. 8,62,119	Total Cost of Ownership Rs. 5,52,444	What Others Paid Rs. 3,20,000	
Next 3 Year Depreciation of Vehicle Estimated Buying Price From Dealer Estimated Selling Price To Dealer					
2021	Rs.3,	11,938	2021	Rs.2,80,745	
2022	Rs.2	78,222	2022	Rs.2,50,400	
2023	Rs.2	61,647	2023	Rs.2,35,482	

Disclaimer





INDEPENDENT

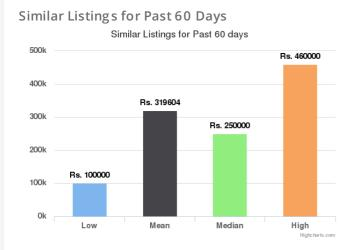
🗳 DATA DRIVEN





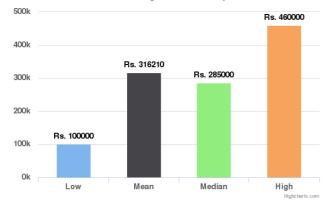
Order ID : 225350

19 Jan 2020



Similar Listings for Past 90 Days

Similar Listings for Past 90 days

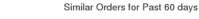


Similar Listings for Lifetime

Similar Listings for Lifetime



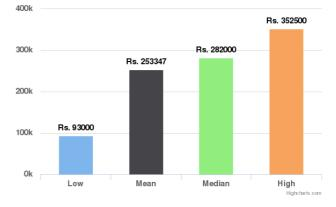
Similar Orders for Past 60 Days





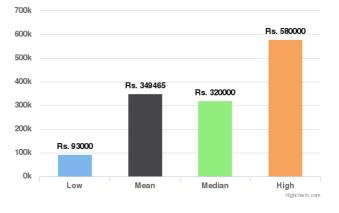
Similar Orders for Past 90 Days

Similar Orders for Past 90 days



Similar Orders for Lifetime

Similar Orders for Lifetime



Disclaimer





🚸 INDEPENDENT

🔗 DATA DRIVEN





Component Health Check

A vehicle undergoes enormous wear and tear with time. It is often imperative to inspect and replace parts of the vehicle on a timely basis to keep it in prime condition. These aspects often go unnoticed and become real pain points with time. Use the Component Health Check for maintaining your vehicle components without any hassles. It would provide the list of parts to be inspected every subsequent year based on their age to help you find out the parts needing replacement.



Disclaimer









19 Jan 2020

Glossary

New Vehicle Price Now: This provides the current On-Road Price of a new vehicle of the same Make-Model-Trim

DATA DRIVEN

New Vehicle Price Then: This provides the On-Road Price of the vehicle at the time it was purchased in brand new condition.

Total Cost of Ownership: This provides the total cost of owning this vehicle which includes the cost of running this vehicle and its maintenance cost over the next 5 years

What Others Paid: This provides an estimated value of the price paid by others for a similar used vehicle. However, the final valuation provided might vary based on the city, condition of the car and many other factors.

Next 3 Year Depreciation of the Vehicle: This provides an estimated price that your used vehicle would fetch or an estimated price that you would have to pay for a similar vehicle over the next 3 years.

Similar Listings for Past 60 days/Past 90 days/Lifetime: This provides some data points regarding similar vehicles that have been listed on Droom in the respective duration. Low and High provide the Lowest and the Highest Values Quoted for similar vehicles whereas Mean and Median indicate the average and median values.

Similar Orders for Past 60 days/Past 90 days/Lifetime: This provides some data points regarding similar vehicles that have been sold on Droom in the respective duration. Low and High provide the Lowest and the Highest Values at which similar vehicles have been sold whereas Mean and Median indicate the average and median values.

Component Health Check: This provides a list of parts that are advised to be inspected every subsequent year based on their age. This would help you find out the parts needing maintenance/replacement.

Disclaimer

