

independent

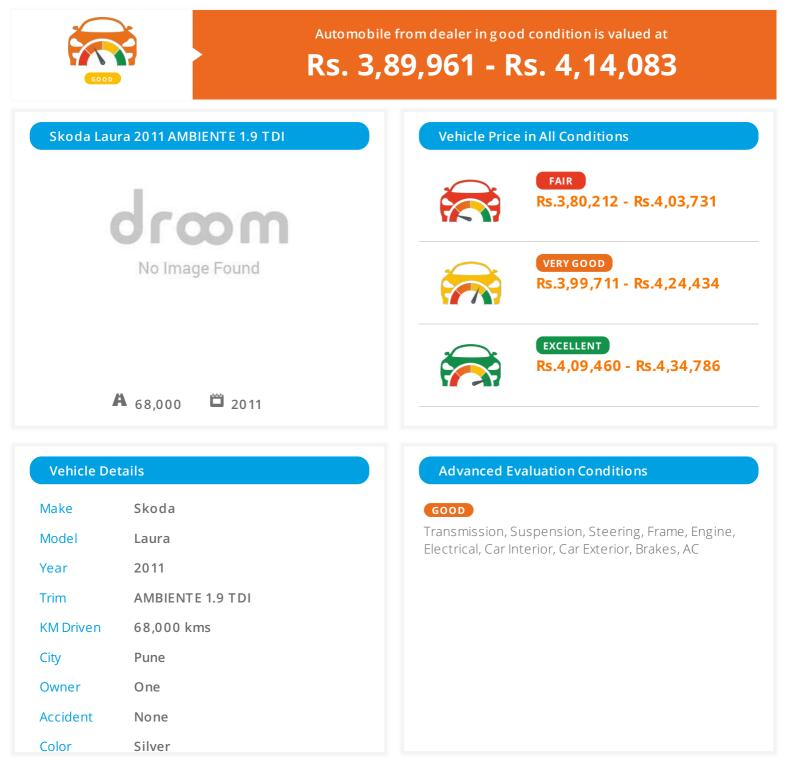
🗳 DATA DRIVEN





Order ID : 225665

20 Jan 2020



Disclaimer





ORANGE BOOK VALUE Resale ka MRP	India's First & Only	Y Algorithmic Pricing I	Engine for Used Automobiles	Cartificato
				Order ID: 225665 20 Jan 2020
New Ve Price N NA	low	New Vehicle Price Then Rs. 16,54,492	Total Cost of Ownership Rs. 4,60,799	What Others Paid Rs. 4,52,500
Next 3 Year Depreciation of Vehicle Estimated Buying Price From Dealer Estimated Selling Price To Dealer				
2021	Rs.3	,28,853	2021	Rs.2,95,953
2022	Rs.3	,12,188	2022	Rs.2,80,955
2023	Rs.2	,95,447	2023	Rs.2,65,889

Disclaimer







S DATA DRIVEN





Order ID: 225665

20 Jan 2020




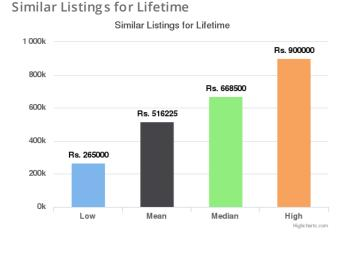
No Data Available

Similar Orders for Past 90 Days

400k Rs. 343100 Rs. 295000 Rs. 290125 300k Bs. 227400 200k 100k Ok Low Mean Median High

Similar Orders for Past 90 days





Similar Orders for Lifetime



Disclaimer







🚸 INDEPENDENT

🔗 DATA DRIVEN





Order ID: 225665 20 Jan 2020

Component Health Check

A vehicle undergoes enormous wear and tear with time. It is often imperative to inspect and replace parts of the vehicle on a timely basis to keep it in prime condition. These aspects often go unnoticed and become real pain points with time. Use the Component Health Check for maintaining your vehicle components without any hassles. It would provide the list of parts to be inspected every subsequent year based on their age to help you find out the parts needing replacement.



Disclaimer









Order ID : 225665

20 Jan 2020

Glossary

New Vehicle Price Now: This provides the current On-Road Price of a new vehicle of the same Make-Model-Trim

DATA DRIVEN

New Vehicle Price Then: This provides the On-Road Price of the vehicle at the time it was purchased in brand new condition.

Total Cost of Ownership: This provides the total cost of owning this vehicle which includes the cost of running this vehicle and its maintenance cost over the next 5 years

What Others Paid: This provides an estimated value of the price paid by others for a similar used vehicle. However, the final valuation provided might vary based on the city, condition of the car and many other factors.

Next 3 Year Depreciation of the Vehicle: This provides an estimated price that your used vehicle would fetch or an estimated price that you would have to pay for a similar vehicle over the next 3 years.

Similar Listings for Past 60 days/Past 90 days/Lifetime: This provides some data points regarding similar vehicles that have been listed on Droom in the respective duration. Low and High provide the Lowest and the Highest Values Quoted for similar vehicles whereas Mean and Median indicate the average and median values.

Similar Orders for Past 60 days/Past 90 days/Lifetime: This provides some data points regarding similar vehicles that have been sold on Droom in the respective duration. Low and High provide the Lowest and the Highest Values at which similar vehicles have been sold whereas Mean and Median indicate the average and median values.

Component Health Check: This provides a list of parts that are advised to be inspected every subsequent year based on their age. This would help you find out the parts needing maintenance/replacement.

Disclaimer

