











22 Jan 2020



Automobile from dealer in good condition is valued at

Rs. 20,46,023 - Rs. 21,72,581

Hyundai Tucson 2018 4WD AT GLS DIESEL



A 21.012 **2** 2018

Vehicle Price in All Conditions



FAIR

Rs.19,94,873 - Rs.21,18,267



VERY GOOD

Rs.20,97,174 - Rs.22,26,896



EXCELLENT

Rs.21,48,324 - Rs.22,81,210

Vehicle Details

Make Hyundai

Model Tucson

Year 2018

Trim 4WD AT GLS DIESEL

KM Driven 21,012 kms

City Bangalore

Owner One

Accident None

Color White

Advanced Evaluation Conditions

GOOD

Transmission, Suspension, Steering, Frame, Engine, Electrical, Car Interior, Car Exterior, Brakes, AC

Disclaimer

















22 Jan 2020





Total Cost of Ownership NA

What Others Paid
Rs. 21,32,890

Next 3 Year Depreciation of Vehicle			
Estimated Buying Price From Dealer		Estimated Selling Price To Dealer	
2021	Rs.15,83,920	2021	Rs.14,25,506
2022	Rs.14,47,690	2022	Rs.13,02,901
2023	Rs.13,11,928	2023	Rs.11,80,717

Disclaimer









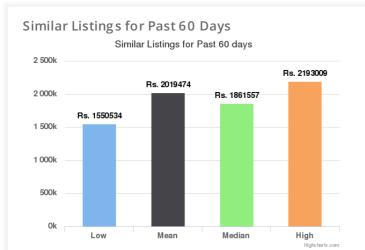








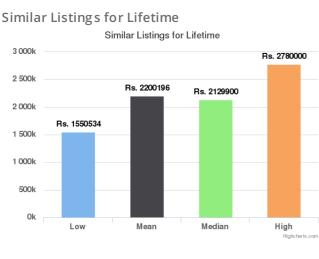
22 Jan 2020

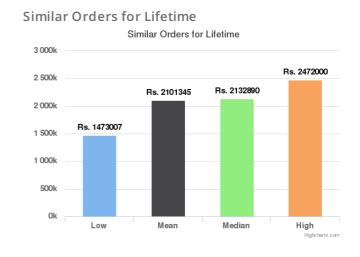


Similar Orders for Past 60 Days Similar Orders for Past 60 days 2 500k Rs. 2142099 Rs. 2083358 Rs. 1899488 2 000k Rs. 1473007 1 500k 1 000k 500k 0k Low Mean Median High









Disclaimer

















22 Jan 2020

Component Health Check

A vehicle undergoes enormous wear and tear with time. It is often imperative to inspect and replace parts of the vehicle on a timely basis to keep it in prime condition. These aspects often go unnoticed and become real pain points with time. Use the Component Health Check for maintaining your vehicle components without any hassles. It would provide the list of parts to be inspected every subsequent year based on their age to help you find out the parts needing replacement.



*This is a suggestive list and is not based on the actual physical inspection of this vehicle

Disclaimer

















22 Jan 2020

Glossary

New Vehicle Price Now: This provides the current On-Road Price of a new vehicle of the same Make-Model-Trim **New Vehicle Price Then:** This provides the On-Road Price of the vehicle at the time it was purchased in brand new condition.

Total Cost of Ownership: This provides the total cost of owning this vehicle which includes the cost of running this vehicle and its maintenance cost over the next 5 years

What Others Paid: This provides an estimated value of the price paid by others for a similar used vehicle. However, the final valuation provided might vary based on the city, condition of the car and many other factors.

Next 3 Year Depreciation of the Vehicle: This provides an estimated price that your used vehicle would fetch or an estimated price that you would have to pay for a similar vehicle over the next 3 years.

Similar Listings for Past 60 days/Past 90 days/Lifetime: This provides some data points regarding similar vehicles that have been listed on Droom in the respective duration. Low and High provide the Lowest and the Highest Values Quoted for similar vehicles whereas Mean and Median indicate the average and median values.

Similar Orders for Past 60 days/Past 90 days/Lifetime: This provides some data points regarding similar vehicles that have been sold on Droom in the respective duration. Low and High provide the Lowest and the Highest Values at which similar vehicles have been sold whereas Mean and Median indicate the average and median values.

Component Health Check: This provides a list of parts that are advised to be inspected every subsequent year based on their age. This would help you find out the parts needing maintenance/replacement.

Disclaimer



