

independent

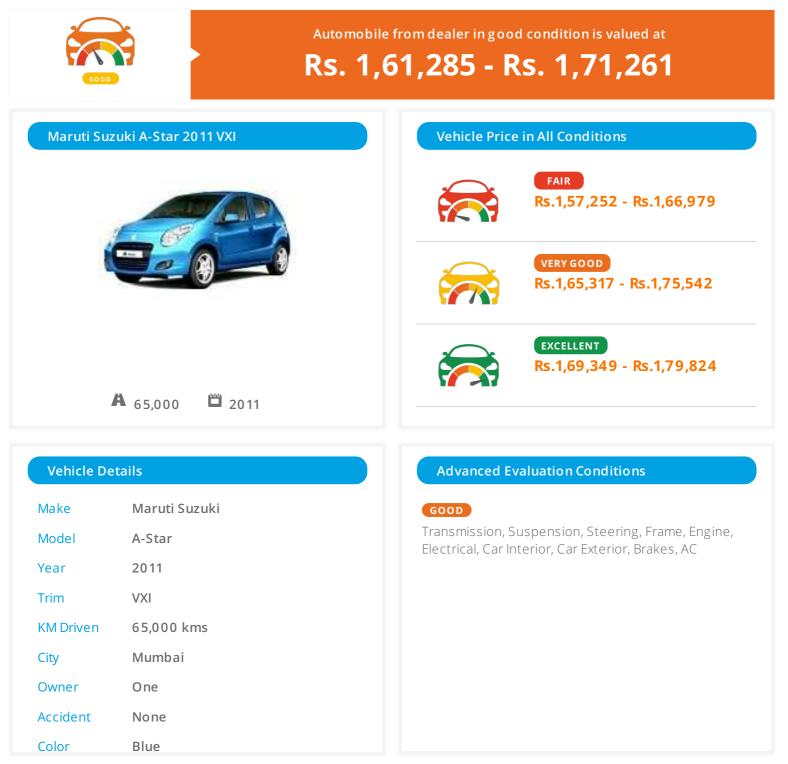
🗳 DATA DRIVEN



TRUSTED BY 300 Mil+ USERS WORLDWIDE

Order ID : 229010

28 Jan 2020



Disclaimer





ORANGE BOOK VALUE Resale ka MRP	India's First & On	y Algorithmic Pricing	Engine for Used Automobiles	Cartificate
				Order ID : 229010 28 Jan 2020
New V Price N NA		New Vehicle Price Then Rs. 4,26,320	Total Cost of Ownership Rs. 2,65,549	What Others Paid Rs. 1,93,030
Next 3 Year Depreciation of Vehicle Estimated Buying Price From Dealer Estimated Selling Price To Dealer				
2021	Rs.1	,27,634	2021	Rs.1,14,870
2022	Rs.1	,19,851	2022	Rs.1,07,866
2023	Rs.1	,12,058	2023	Rs.1,00,852

Disclaimer







INDEPENDENT

🔗 DATA DRIVEN





Order ID : 229010

28 Jan 2020



Similar Listings for Past 90 Days

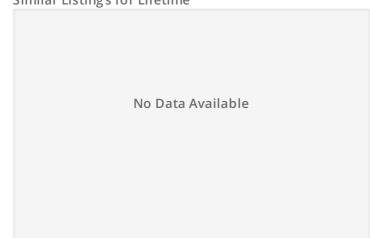
No Data Available

Similar Orders for Past 90 Days

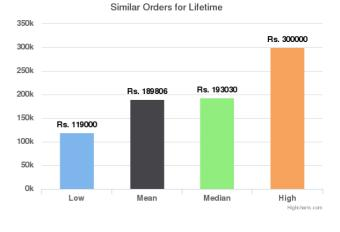
Similar Orders for Past 90 days



Similar Listings for Lifetime



Similar Orders for Lifetime



Disclaimer







🚸 INDEPENDENT

🔗 DATA DRIVEN





Order ID: 229010 28 Jan 2020

Component Health Check

A vehicle undergoes enormous wear and tear with time. It is often imperative to inspect and replace parts of the vehicle on a timely basis to keep it in prime condition. These aspects often go unnoticed and become real pain points with time. Use the Component Health Check for maintaining your vehicle components without any hassles. It would provide the list of parts to be inspected every subsequent year based on their age to help you find out the parts needing replacement.



Disclaimer









Order ID : 229010

28 Jan 2020

Glossary

New Vehicle Price Now: This provides the current On-Road Price of a new vehicle of the same Make-Model-Trim

DATA DRIVEN

New Vehicle Price Then: This provides the On-Road Price of the vehicle at the time it was purchased in brand new condition.

Total Cost of Ownership: This provides the total cost of owning this vehicle which includes the cost of running this vehicle and its maintenance cost over the next 5 years

What Others Paid: This provides an estimated value of the price paid by others for a similar used vehicle. However, the final valuation provided might vary based on the city, condition of the car and many other factors.

Next 3 Year Depreciation of the Vehicle: This provides an estimated price that your used vehicle would fetch or an estimated price that you would have to pay for a similar vehicle over the next 3 years.

Similar Listings for Past 60 days/Past 90 days/Lifetime: This provides some data points regarding similar vehicles that have been listed on Droom in the respective duration. Low and High provide the Lowest and the Highest Values Quoted for similar vehicles whereas Mean and Median indicate the average and median values.

Similar Orders for Past 60 days/Past 90 days/Lifetime: This provides some data points regarding similar vehicles that have been sold on Droom in the respective duration. Low and High provide the Lowest and the Highest Values at which similar vehicles have been sold whereas Mean and Median indicate the average and median values.

Component Health Check: This provides a list of parts that are advised to be inspected every subsequent year based on their age. This would help you find out the parts needing maintenance/replacement.

Disclaimer

