











Order ID: 238272

26 Feb 2020



Automobile from dealer in good condition is valued at

Rs. 4,35,510 - Rs. 4,62,448

Hyundai Elite I20 2015 MAGNA 1.4 CRDI



A 54.000

2015

Vehicle Price in All Conditions



FAIR

Rs.4,24,622 - Rs.4,50,887



VERY GOOD

Rs.4,46,397 - Rs.4,74,009



EXCELLENT

Rs.4,57,285 - Rs.4,85,571

Vehicle Details

Make Hyundai

Model Elite I20

Year 2015

Trim MAGNA 1.4 CRDI

54.000 kms KM Driven

Ahmedabad City

Owner One

Accident None

Color White

Advanced Evaluation Conditions

GOOD

Transmission, Suspension, Steering, Frame, Engine, Electrical, Car Interior, Car Exterior, Brakes, AC

Disclaimer

















Order ID: 238272

26 Feb 2020

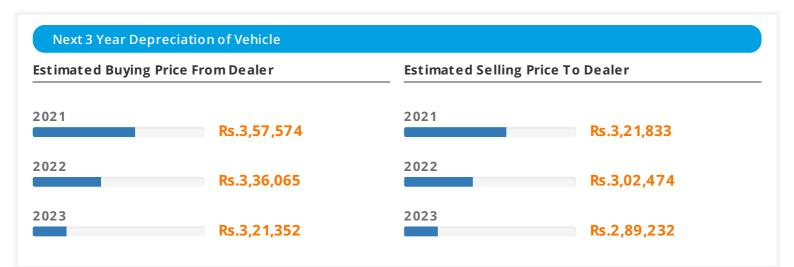




Total Cost of Ownership What Others
Paid

Rs. 6,83,242

Rs. 5,16,852



Ratings & Reviews

Hari 分分分分分

 The revised i20 features mildly revised styling, an updated features list and a tweaked suspension setup. As soon as you enter the car you notice a nice quality feel – the car feels a lot more solidly put-together and fit and finish is excellent. While the seats are firmer, they offer better comfort and support. In this section, the i20 cabin feels much nicer than the Maruti, which feels a bit light and hollow. The black interior theme with silver accents make the interior feel quite dull. Even the plastics aren’t as premium. The seats are broad and there’s lots of space, but over long distances, you can get uncomfortable because of how softly the seats are cushioned.

 $07/822a9a5f6ce1ec5eefba028dcb66bbfe_extra_large.jpg$ " /> While there's lots of space at the back in the i20, three occupants won't be as comfortable as they would be in the Baleno. There are a lot of storage areas with large bottle holders and charging points for mobile phones in the i20’s cabin. The car does have a tinier boot than the Baleno. Storage areas in the Baleno are also well thought out and the car even comes with a huge 339-litre boot. The top-spec i20 comes with side and curtain airbags, in addition to driver and passenger airbags. The i20 features a rear armrest auto-folding mirrors that open when you approach the car, and a static cornering light function.

src="http://cdn1.droom.in/images/news_body_image/2018-05-

07/54abc0df834d446ffc7ed8eef71631ac_extra_large.jpg " /> The Baleno also gets the same number of

Disclaimer





airbags as the i20, aside from the side and curtain. It also gets auto headlamps, 16-inch alloys, climate control, tilt and telescopic steering, touchscreen with Android Auto, Apple CarPlay, navigation and reversing camera, and an auto-dimming mirror. You also get bi-xenon headlamps and tinted windows.

07/6a88f784a69db7ee1f233e6bcf7d084c_extra_large.jpg " /> The Hyundai i20's 1.4-litre diesel engine is quite refined – it makes over 90hp, which is 15hp more than the Baleno. The retuned engine is quicker to respond at low speeds, but it doesn't pull as hard at higher engine speeds, though. The Baleno's 1.3-litre diesel engine is louder that the i20, but despite making less power, it is only 0.07sec slower than the i20 to 100kph. Power delivery isn't as smooth as the i20 in the city either. The i20's suspension sees a major change and the rear is a tad stiffer now and the car doesn't tend to bounce around so much. <mg alt="" src="http://cdn1.droom.in/images/news_body_image/2018-05-07/8e519fa4ab91876f74f2f4230977d826_extra_large.jpg " /> Ride is also slightly better at low and high speeds. The car’s overall handling has been tweaked. The Baleno’s ride on the other hand is great – it is pliant and absorbent. The Maruti feels stable at highway speeds and surefooted in the corners. It is a lot easier to pilot in town as well, but the steering feels very inconsistent at higher speeds and lacks feedback. The Baleno is a hugely practical car but is let down by its cabin quality, which is no match for the quality interiors of the i20. While the i20 is pricier than the Baleno, the extra money does get you more in terms of safety equipment, a bit more by way of features and a more feel-good cabin. Overall, we’d pick the i20.





18 Nov 2018

Disclaimer















Median

High



Order ID: 238272

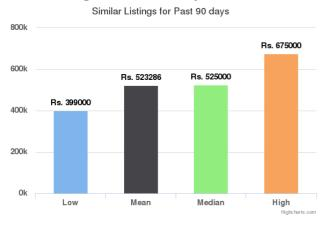
26 Feb 2020



Similar Orders for Past 60 Days Similar Orders for Past 60 days 600k Rs. 540701 500k Rs. 437276 400k Rs. 379760 Rs. 387380 200k 100k

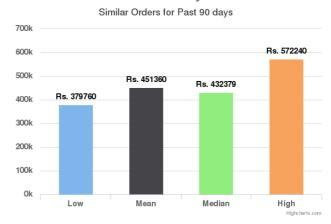
Mean

Similar Listings for Past 90 Days



Similar Orders for Past 90 Days

Low



Similar Listings for Lifetime



Similar Orders for Lifetime



Disclaimer







INDEPENDENT









Order ID: 100025

23 Dec 2016

Component Health Check

A vehicle undergoes enormous wear and tear with time. It is often imperative to inspect and replace parts of the vehicle on a timely basis to keep it in prime condition. These aspects often go unnoticed and become real pain points with time. Use the Component Health Check for maintaining your vehicle components without any hassles. It would provide the list of parts to be inspected every subsequent year based on their age to help you find out the parts needing replacement.



*This is a suggestive list and is not based on the actual physical inspection of this vehicle

Disclaimer







India's First & Only Algorithmic Pricing Engine for Used Automobiles











Order ID: 100025

23 Dec 2016

Glossary

New Vehicle Price Now: This provides the current On-Road Price of a new vehicle of the same Make-Model-Trim **New Vehicle Price Then:** This provides the On-Road Price of the vehicle at the time it was purchased in brand new condition.

Total Cost of Ownership: This provides the total cost of owning this vehicle which includes the cost of running this vehicle and its maintenance cost over the next 5 years

What Others Paid: This provides an estimated value of the price paid by others for a similar used vehicle. However, the final valuation provided might vary based on the city, condition of the car and many other factors.

Next 3 Year Depreciation of the Vehicle: This provides an estimated price that your used vehicle would fetch or an estimated price that you would have to pay for a similar vehicle over the next 3 years.

Similar Listings for Past 60 days/Past 90 days/Lifetime: This provides some data points regarding similar vehicles that have been listed on Droom in the respective duration. Low and High provide the Lowest and the Highest Values Quoted for similar vehicles whereas Mean and Median indicate the average and median values.

Similar Orders for Past 60 days/Past 90 days/Lifetime: This provides some data points regarding similar vehicles that have been sold on Droom in the respective duration. Low and High provide the Lowest and the Highest Values at which similar vehicles have been sold whereas Mean and Median indicate the average and median values.

Component Health Check: This provides a list of parts that are advised to be inspected every subsequent year based on their age. This would help you find out the parts needing maintenance/replacement.

Disclaimer



