

INDEPENDENT

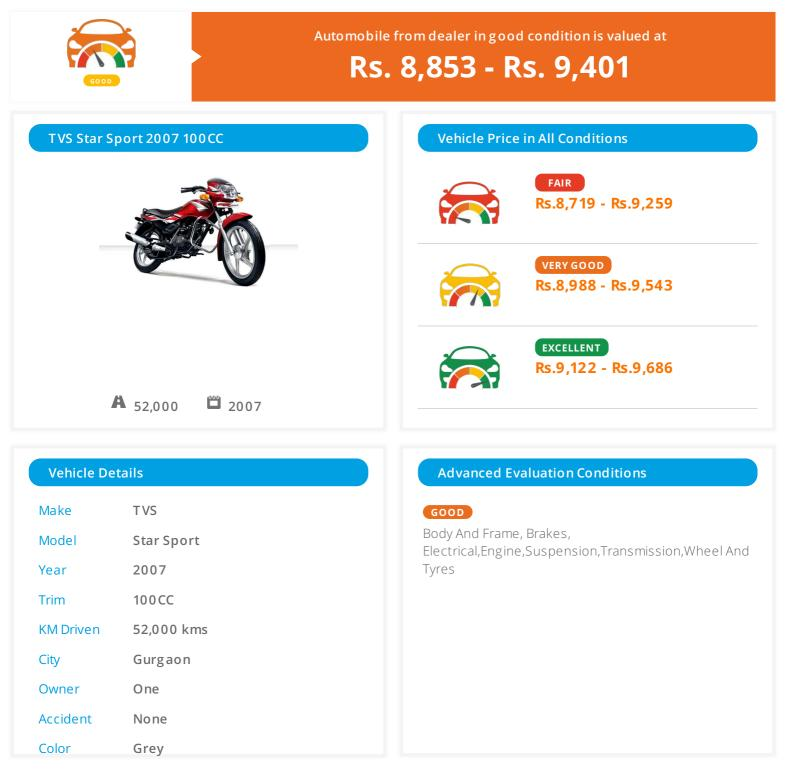
🔗 DATA DRIVEN





# Order ID : 243580

21 Mar 2020



### Disclaimer





ORANGE BOOK VALUE Resale ka MRP	India's First & Onl	y Algorithmic Pricing	Engine for Used Automobiles	Cartificate BEERS UNDERVIEWINGE	
				<b>Order ID : 243580</b> 21 Mar 2020	
New Ve Price N NA	low	New Vehicle Price Then Rs. 38,566	Total Cost of Ownership Rs. 1,25,453	What Others Paid Rs. 14,500	
Next 3 Year Depreciation of Vehicle					
Estimated Buying Price From Dealer			Estimated Selling Price	Estimated Selling Price To Dealer	
2021	Rs.9	,124	2021	Rs.8,212	
2022	Rs.7	,870	2022	Rs.7,083	
2023	Rs.6	,953	2023	Rs.6,257	

### Disclaimer









🗳 DATA DRIVEN





# Order ID : 243580

21 Mar 2020

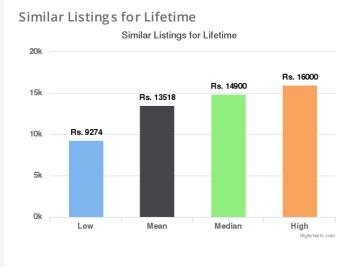
 Similar Listings for Past 60 Days
 Similar Orders for Past 60 Days

 No Data Available
 No Data Available

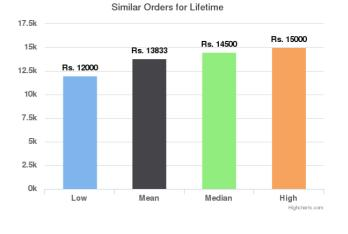
 Similar Listings for Past 90 Days
 Similar Orders for Past 90 Days

 No Data Available
 No Data Available

 No Data Available
 No Data Available



# Similar Orders for Lifetime



## Disclaimer





India's First & Only Algorithmic Pricing Engine for Used Automobiles

UNBIASED

INDEPENDENT

🗳 DATA DRIVEN



TRUSTED BY 350 Mil+ USERS WORLDWIDE

Order ID : 100025

#### 23 Dec 2016

### **Component Health Check**

A vehicle undergoes enormous wear and tear with time. It is often imperative to inspect and replace parts of the vehicle on a timely basis to keep it in prime condition. These aspects often go unnoticed and become real pain points with time. Use the Component Health Check for maintaining your vehicle components without any hassles. It would provide the list of parts to be inspected every subsequent year based on their age to help you find out the parts needing replacement.



#### Disclaimer





INDEPENDENT UNBIASED



Order ID : 100025

### Glossary

**New Vehicle Price Now:**This provides the current On-Road Price of a new vehicle of the same Make-Model-Trim **New Vehicle Price Then:**This provides the On-Road Price of the vehicle at the time it was purchased in brand new condition.

DATA DRIVEN

**Total Cost of Ownership:**This provides the total cost of owning this vehicle which includes the cost of running this vehicle and its maintenance cost over the next 5 years

**What Others Paid:** This provides an estimated value of the price paid by others for a similar used vehicle. However, the final valuation provided might vary based on the city, condition of the car and many other factors.

**Next 3 Year Depreciation of the Vehicle:** This provides an estimated price that your used vehicle would fetch or an estimated price that you would have to pay for a similar vehicle over the next 3 years.

**Similar Listings for Past 60 days/Past 90 days/Lifetime:** This provides some data points regarding similar vehicles that have been listed on Droom in the respective duration. Low and High provide the Lowest and the Highest Values Quoted for similar vehicles whereas Mean and Median indicate the average and median values.

**Similar Orders for Past 60 days/Past 90 days/Lifetime:**This provides some data points regarding similar vehicles that have been sold on Droom in the respective duration. Low and High provide the Lowest and the Highest Values at which similar vehicles have been sold whereas Mean and Median indicate the average and median values.

**Component Health Check:** This provides a list of parts that are advised to be inspected every subsequent year based on their age. This would help you find out the parts needing maintenance/replacement.

#### Disclaimer



