

INDEPENDENT

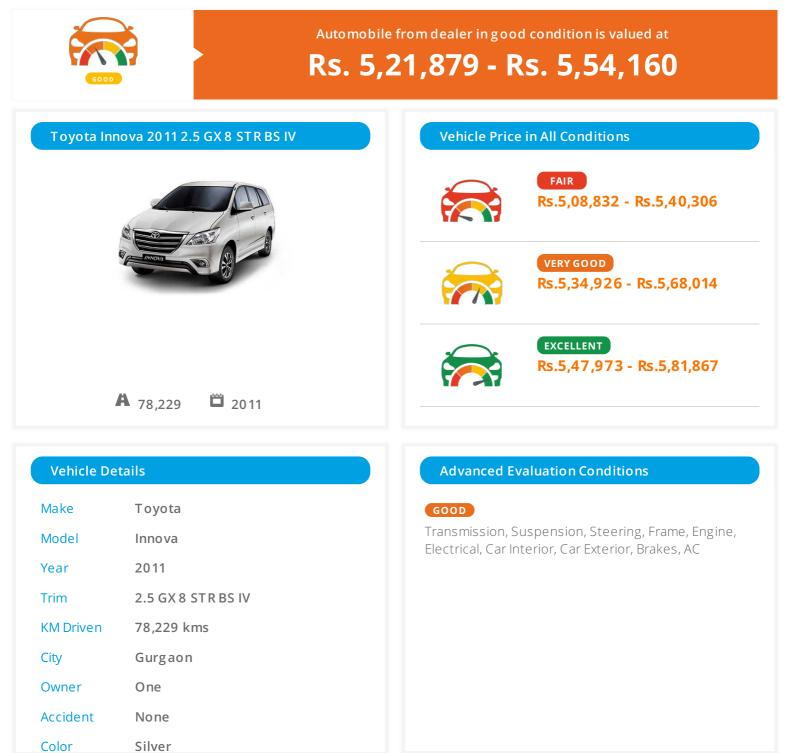
DATA DRIVEN





Order ID: 243746

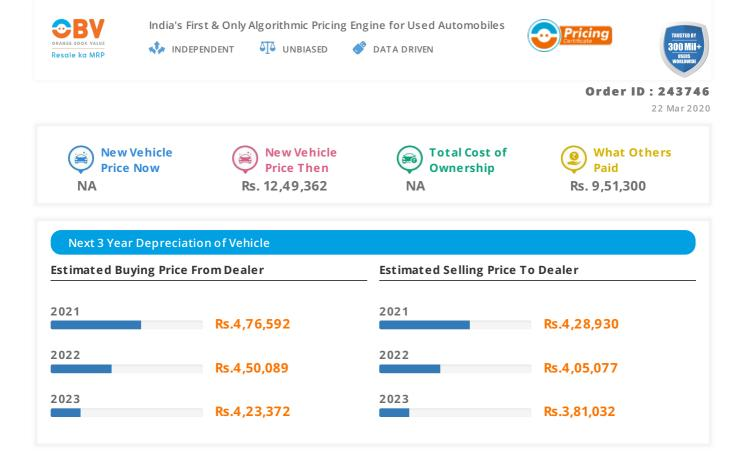
22 Mar 2020



Disclaimer







Ratings & Reviews

Hari ☆☆☆☆☆

The two cars here are the fully loaded diesel automatic versions of the <a</p> href="https://www.droomdiscovery.com/new-cars/toyota-innova-crysta">Innova Crysta and the Hexa. The Hexa XMA is significantly cheaper though, at Rs 17.57 lakh, ex-showroom, Delhi, while the Innova Crysta 2.8 ZX AT's costs Rs 21.4 lakh. The Innova, however, features a much larger and more powerful engine. So, should you spend a little more money on the Innova or does the Hexa fit the bill? First looks
 The Hexa is garnering a lot of attention because of the way it looks. This car is longer and wider than the Toyota, and has loads of road presence, you can't miss it in a parking lot. The Tata looks more rugged and its SUV detailing aid this – it looks like a cross between an MPV and SUV. The Crysta is imposing to look at too – it's got a large grille and big swept-back headlamps, and a macho kink at the D-pillar. Overall, the Innova looks like a traditional MPV. The Toyota's wheels look too small for its massive body though. Toyota recently downsized the wheels to 16 inches because feedback showed that the earlier car's lower tyre profile made it prone to punctures. Inside story
 The Hexa’s interior is also quite attractive and it features a black theme. Detailing is nice all around – there's lots of soft-touch plastics and, even the chunky switchgear give you the feeling that you've spent your money well. This is a huge step up for the carmaker as it continues to try and enter the premium space with its offerings. &nb The Toyota's cabin also follows a dark theme. There's an elegant dash and there's faux wood and chrome all over. Some plastics don't feel up to the mark, but this is car that feels like it's built with precision. <img

alt="" src="http://cdn1.droom.in/images/news_body_image/2017-05-

31/9a0162fffcac71a5c023f4a1c209a3c2_extra_large.jpg "/> Both front seats are supremely a straight of the large spectra in a straight of the large spe

comfortable. The Hexa's cabin is higher set, so getting in and out isn't as easy as it is in the

Disclaimer



Innova. But, the plus side of this is that you get a more commanding view of the road. Both cars offer second row captain seats in their top variants (you can option the Hexa with a bench too) and the middle row is comfortable and there's generous amounts of legroom. When you recline the seats in the Innova though, the lower portion of the backrest juts into your lower back, making it uncomfortable if you want to sit back and relax. The picnic tables for those seated in the middle row are a nice touch. Access to the third row in the Toyota is convenient - the one-touch mechanism to tumble the middle row seats forward is a neat touch and space in the third row is good too. Getting into the third row of the Hexa is a bit of a climb, and headroom isn't as good as the Innova. There's more kneeroom and it's got larger windows, so the cabin feels a lot more airier than the Toyota.

31/90cc9f8ed48239c4e06c45856ce616bf_extra_large.jpg " style="width: 597px; height: 395px;" /> The Tata's touchscreen isn't as responsive and is placed lower down, so it's a bit inconvenient to use. It comes with useful mobile apps for navigation, jukebox and a remote control though. The Hexa's got a fantastic 10-speaker JBL sound system though, which provides excellent sound quality. The Crysta's system is not nearly as good.

&nb

31/fd8f319819250a4c4c8287b8fd80ca58_extra_large.jpg " /> Features common to both cars are leather seats, cruise control, auto headlamps, rain-sensing wipers and ambient lighting, with the Hexa offering eight colour options that are user adjustable. Additionally, the Crysta gets electric adjustments for the driver seat, an engine start/stop button and the auto-dimming rear-view mirror. As far as safety is concerned, the Toyota features electronic stability programme, lsofix points for child seats and seven airbags compared to the Hexa's six. Under the hood
br /> The diesel auto Innova Crysta comes with a larger 2.8-litre unit that makes 174hp and 360Nm. Like the Hexa auto, the Innova auto's six-speed torque converter automatic sends power to the rear tyres. The Hexa auto misses the manual's all-wheel-drive hardware and drive modes but the car's engine and transmission complement each other really well. The Tata's gearbox is quick-shifting, gearshifts are timely and the engine delivers massive torque smoothly. Thanks to its linear spread of torque, performance is good too and it builds up smoothly across its rev band. This cabin is quite refined, noise is contained well and the cabin is quieter than the Crysta's at city speeds. If you want to have some fun, switch to the gearbox's Sport mode or you can even make use of the manual gearshifts at the gear lever, which are quite responsive.

&nb

31/de5ca45a789ee227018db6809e4aca8e_extra_large.jpg" /> The Crysta also features a Sport mode, but it also comes with two driving modes – Eco and Power – and there is a stark difference in engine responses for the two. The Eco mode is largely for relaxed driving in the city, while switching to Power allows you to feel the surge of torque that the engine puts out. The engine can get pretty loud and obtrusive when revved though – not something you'd expect at this price point. The Toyota's gearbox shifts gears fast and seamlessly. The system upshifts early for better fuel economy but switching to 'Sport' will delay shifts for a sportier driving experience. You can take manual control of the Innova's gears as well.

&nb

31/a3592eda3aabb47fa2843cf5a61ce6ed_extra_large.jpg" /> The Innova is quicker to 100kph, but that doesn't mean the Hexa auto is slow at any point. As far as city fuel economy is concerned, the Hexa delivers 9.1kpl and the Innova delivers 9.2kpl. On the highway, we got 13.2kpl in the Innova and 12kpl in the Hexa. <trong>From behind the wheel</trong>
town speeds and there’s also lots of roll around high-speed corners, while the Innova’s steering is heavy in its own right and there’s lots of lean around high-speed bends too. The Hexa’s low-speed ride is absorbent and its straightline manners are confidence inspiring. <trong>

 What to buy?

// The Rs 4 lakh premium for the Innova is a substantial sum of money, so it’s important for the Hexa to offer what the Innova does to convince buyers to spend their money on a Tata. The Hexa does run close to the Innova on many counts and even betters it in areas like ride comfort. But, it’s the Innova that feels like the better buy.

&nb

31/8f3f3bc8cf48879fa7943764fc510c32_extra_large.jpg " /> The Innova Crysta trumps the Hexa by a

Disclaimer



small margin - quality, reliability and dependability are part and parcel of the Toyota experience. And while Tata has improved on its traditional weak points, it's still a long way from delivering the kind of quality and reliability that a Toyota product delivers. An added bonus is the Innova's high resale value, which is the clincher.

💼 0 💷 0 31 May 2017

Disclaimer







INDEPENDENT

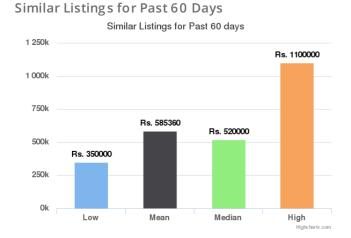
🗳 DATA DRIVEN





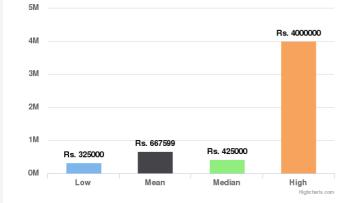
Order ID: 243746

22 Mar 2020



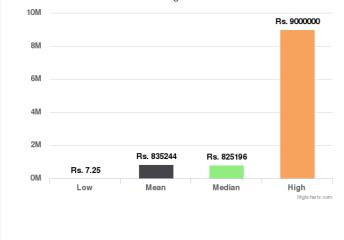
Similar Listings for Past 90 Days

Similar Listings for Past 90 days

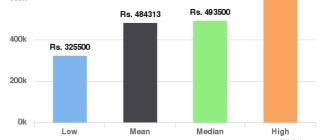


Similar Listings for Lifetime

Similar Listings for Lifetime



Similar Orders for Past 60 Days Similar Orders for Past 60 days 800k Rs. 752000 600k Rs. 484313 Rs. 493500



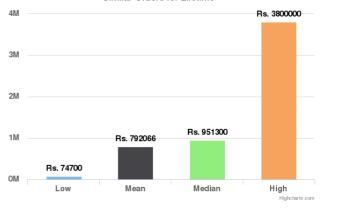
Similar Orders for Past 90 Days

Similar Orders for Past 90 days



Similar Orders for Lifetime

Similar Orders for Lifetime



Disclaimer







India's First & Only Algorithmic Pricing Engine for Used Automobiles

UNBIASED

INDEPENDENT

🗳 DATA DRIVEN



TRUSTED BY 350 Mil+ USERS WORLDWIDE

Order ID: 100025 23 Dec 2016

Component Health Check

A vehicle undergoes enormous wear and tear with time. It is often imperative to inspect and replace parts of the vehicle on a timely basis to keep it in prime condition. These aspects often go unnoticed and become real pain points with time. Use the Component Health Check for maintaining your vehicle components without any hassles. It would provide the list of parts to be inspected every subsequent year based on their age to help you find out the parts needing replacement.



Disclaimer





INDEPENDENT UNBIASED



Order ID : 100025

Glossary

New Vehicle Price Now:This provides the current On-Road Price of a new vehicle of the same Make-Model-Trim **New Vehicle Price Then:**This provides the On-Road Price of the vehicle at the time it was purchased in brand new condition.

DATA DRIVEN

Total Cost of Ownership:This provides the total cost of owning this vehicle which includes the cost of running this vehicle and its maintenance cost over the next 5 years

What Others Paid: This provides an estimated value of the price paid by others for a similar used vehicle. However, the final valuation provided might vary based on the city, condition of the car and many other factors.

Next 3 Year Depreciation of the Vehicle: This provides an estimated price that your used vehicle would fetch or an estimated price that you would have to pay for a similar vehicle over the next 3 years.

Similar Listings for Past 60 days/Past 90 days/Lifetime: This provides some data points regarding similar vehicles that have been listed on Droom in the respective duration. Low and High provide the Lowest and the Highest Values Quoted for similar vehicles whereas Mean and Median indicate the average and median values.

Similar Orders for Past 60 days/Past 90 days/Lifetime:This provides some data points regarding similar vehicles that have been sold on Droom in the respective duration. Low and High provide the Lowest and the Highest Values at which similar vehicles have been sold whereas Mean and Median indicate the average and median values.

Component Health Check: This provides a list of parts that are advised to be inspected every subsequent year based on their age. This would help you find out the parts needing maintenance/replacement.

Disclaimer



